

New Jersey Schools Construction Corporation

2004 Annual Report



Responsibility + Results + Renewal

= The 3R's of School Construction

www.njscc.com

Responsibility to our children and their future. Results that have built dozens of schools. Renewal that transforms our schools and communities.









SCHOOL OPENS APR 19 DEDICATION CEREMONY SATURDAY APR 24 10 A PUBLIC WELCOME

Contents

A Message from our Chief Executive Officer

Board of Directors

Responsibility

Responsibility to Children Responsibility to Communities Commitment to Efficiency Responsibility to Small Businesses Responsibility to the Workforce

5 Results

2

3

Milestones Throughout New Jersey Milestones In Our Communities Building Today With Tomorrow In Mind Environment Taking the 'LEED' in Building for the Future

Renewal

Renewing Communities Renewing New Jersey Renewing New Jersey Through Schools and Communities A Partnership of Renewal



SCC Projects by County

Inside Back Cover SCC Management Team

SCC

This Annual Report encompasses the period from January 1, 2004 to December 31, 2004.

A Message From Our Chief Executive Officer

The New Jersey Schools Construction Corporation (SCC) is proud to have the opportunity to be partners in New Jersey's historic effort for our children and their future.

Since the SCC was established in 2002, we have worked closely with our partners – legislators, educators, local leaders and residents – to meet our obligation to New

Jersey's children through the most extensive school construction program in state history.

Proud to have the opportunity to be partners in New Jersey's historic effort for our children and their future.

We're making progress, and we are committed to doing it in a cost effective manner. To date, we have impacted 2,724 school improvement projects at some 1,775 facilities throughout the state – ranging from rehabilitation, renovations, health and safety work, additions and new construction.

In 2004, the SCC participated in the opening of approximately 50 schools and additions, 22 of which were in the special needs districts. In 2005, we expect to complete 110 new schools and additions, 30 of which are in those districts. And we are moving forward with six school-based community revitalization projects throughout the state.

We have also moved aggressively to strengthen our economy by boosting opportunities for small-, women-, and minorityowned companies to participate in this program. We have also worked to increase employment opportunities for our workforce. While we're making great strides, we also face a number of challenges that have had a significant impact on the financial resources of the program.

That is why the SCC has worked harder than ever to ensure that all schools are built costeffectively. We've already taken a number of steps to become more effective and efficient, and we have welcomed a number of

> productive efforts that we hope will help us do our jobs even better.

At the SCC, we understand that

the efforts we make today will make a difference in the kind of future our children will have for generations to come. The SCC takes very seriously its mission to build highquality, safe, state-of-the-art schools in a cost effective manner. Working together, we can overcome our challenges and accomplish our goal of building "21st Century Schools for 21st Century Leaders."







NJ Schools Construction Corporation BUILDING 21ST CENTURY SCHOOLS FOR 21ST CENTURY LEADERS

Mission Statement

Create a brighter future for our children by renovating, building and funding cost-effective and efficient stateof-the-art community schools that support high quality learning environments to better prepare students for successful careers and leadership in the 21st Century in New Jersey and beyond.

Partner with communities and leaders in business, education and government to support our programs, policies and projects to create greater opportunities for our children, businesses and workforce.

New Jersey Schools Construction Corporation Board of Directors

Alfred C. Koeppe ^{1,4} NJSCC Chairman President and Chief Executive Officer Newark Alliance Public Member (Appointed May 10, 2005)

Barbara Bell-Coleman^{2,5} NJSCC Vice Chairman President B.B.C. Associates Public Member

Virginia S. Bauer ³ Chief Executive Officer and Secretary New Jersey Commerce & Economic Growth Commission *Ex-Officio Member*

Thomas D. Carver ² Commissioner Department of Labor & Workforce Development *Ex-Officio Member*

Laurence M. Downes ^{1.6} Chairman and Chief Executive Officer New Jersey Resources Corporation *Public Member* (Appointed May 9, 2005)

Caren S. Franzini ^{2.3} Chief Executive Officer New Jersey Economic Development Authority *Ex-Officio Member*

Peter Harvey ^{1,3} Attorney General State of New Jersey *Ex-Officio Member*

 ¹ Member of Audit Committee (Chairman, Laurence M. Downes)
 ² Member of School Review Committee (Chairman, Caren S. Franzini)
 ³ Member of Land Acquisition Committee (Chairman, Joseph A. McNamara) Jack Kocsis, Jr. ^{2,7} Executive Director Building Contractors Association of New Jersey Public Member

Susan Bass Levin ³ Commissioner New Jersey Department of Community Affairs *Ex-Officio Member*

Dr. William L. Librera ^{2,3} Commissioner Department of Education *Ex-Officio Member*

Angel Magill [®] President/Chief Executive Officer Magill Properties Management Public Member

Verice M. Mason¹ Director of the Authorities Unit Office of the Governor *Ex-Officio Member*

John E. McCormac¹ State Treasurer New Jersey Department of Treasury *Ex-Officio Member*

Joseph A. McNamara ^{2.3,9} Director LECET & Health & Safety *Public Member*

R. Edwin Selover ^{1,6} Senior Vice President and General Counsel Public Service Enterprise Group Incorporated *Public Member* (Appointed May 9, 2005)

⁴ Term expires September 22, 2005
 ⁵ Term expires September 26, 2005
 ⁶ Term expires May 9, 2007
 ⁷ Term expires September 22, 2006
 ⁸ Term expired September 26, 2004

⁹ Term expires December 21, 2006

A commitment to building 21st century schools in a cost effective, safe and efficient manner.

Responsibility

SCC's Responsibility to Children

The driving force behind the New Jersey Schools Construction Corporation (SCC) is to build "21st Century

takes its responsibility to provide safe, cost-

The SCC was created by Executive Order in

efficient, state-of-the-art schools for New

Jersey's children very seriously.

Schools for 21st Century Leaders." As the largest school construction program in State history, the SCC

tion of all school projects in non-Abbott school districts that receive 55% or more in State funding. In addition, the SCC provides grants to fund the

ment local funding for design and construc-

The SCC takes its responsibility to provide safe, cost-efficient, state-of-the-art schools for New Jersev's children verv seriously.

> in non-Abbott school districts that receive less than 55% in state education funding.

These grant districts receive a minimum of 40% of the eligible costs of school construction or renovation projects in the form of

2002 to expedite the implementation of the New Jersey Educational Facilities Construction and Financina Act of 2000. The SCC is charged with the responsibility of overseeing and/or providing funding assistance for the construction of



educational facilities in urban and suburban public school districts.

The SCC works closely with New Jersey's municipalities to carry out its mission. Whether constructing a new school, or making health, safety and other improvements to an existing structure, all public school districts can look to the SCC for assistance.

Full state funding is provided for all school renovation and construction projects in 31 special needs districts, known as the Abbott districts. These public school districts are entitled to full state funding for eligible costs of school construction projects in accordance with the New Jersey Supreme Court's 1998 decision in Abbott v. Burke.

The Court ordered this funding so that students in these school districts could receive a thorough and efficient education, an explicit requirement of the New Jersev Constitution. The Court directed the State to rehabilitate buildings and build new facilities that would house all programs, relieve overcrowding and eliminate health and safety violations. The SCC is charged with ensuring that the state lives up to its obligation. Full funding of SCC construction projects allows communities to fulfill the state mandate that all children be educated in buildinas that are healthy, safe and conducive to learning.

The SCC also provides funding to comple-

state grants. Each project is subject to voter approval and the districts are responsible for payment of the remaining balance.

State

share of

projects

school

The \$8.6 billion school construction program provides \$6 billion for use on

Abbott projects, \$2.5 billion for use on non-Abbott district projects, and \$100 million for use on county vocational schools. New Jersey's school construction program benefits students in every part of the State.

SCC's Commitment to Efficiency

The SCC is committed to building high-quality, safe, state-of-the-art schools in a costeffective manner. After two strong years of progress and results, the SCC confirmed in 2004 that while the \$8.6 billion originally allocated for the program was significant, it would not be enough to fulfill its constitutional obligation to New Jersey's children.

In 2004, the SCC profiled several additional school construction items that were not originally included in the \$8.6 billion allocation.

For example, the costs of land acauisition, relocation of homeowners, tenants and businesses, historic preservation, remediation and demolition were not included in SCC's

original funding. The \$6 billion Abbott allocation did not include the cost of building stand-alone.

Pre-K facilities that operate all day, as opposed to half-day. Nor did it include the cost to provide temporary classroom units

and "swina space," which are areas where we house students while we build or renovate their school.

The \$6 billion Abbott allocation did not foresee the creation of additional Abbott districts, like Salem City, nor did it account for regulation requirements set by the Department of Education, such as computers and necessary technology to make classrooms 21st century learning environments

Further, the original \$6 billion Abbott allocation did not take into account inflation for the increased costs of labor and raw materials over the course of the program, and it originally estimated the construction cost per square foot as \$125, which was too low.

To meet our funding challenges, the SCC has worked creatively to find ways to maximize its funding. For instance, in 2004, the SCC sought alternative funding from the Board of Public Utilities' Smart Start Program, which provides rebates for the costs of high efficiency equipment. The SCC also sought support through the E-Rate program, which provides discounts of approximately 80% on telecommunications equipment.

The SCC has also created an Owner Controlled Insurance Program to generate Workers Compensation and General Liability Insurance savings by having the SCC provide coverage instead of contractors procuring and charging the SCC on an individual basis. Also, it created a Land Acquisition Task Force that is helping to reduce land acauisition and related costs.

In 2004, the SCC also awarded its first design-build contract at Summerfield Elementary School in Neptune. Design-build is an innovative and effective approach that saves time in the design and construction of a new school. Traditionally (barring unforeseen circumstances), a school project design takes 12 to 15 months, and construction takes another 22 months. Using the design-build approach where the construction and design process coincide, the design time can be cut in half and construction accelerated up to 75 percent. This means the entire process could be complet-

ed in less than two years.

Thanks to these efforts and others, the SCC is proud that its bricks and

with those of other comparable school construction programs.

The SCC is proud that its bricks and mortar

costs per square foot compare favorably

mortar costs per square foot compare favorably with those of other comparable school construction programs.

SCC's Responsibility to Communities

The SCC takes its responsibility to the communities where schools are being built seriously, particularly because the new schools often serve as vehicles for revitalization.

Once the school district works with the municipality to select the site of a new school, the SCC must acquire that land. If there are homes and businesses located on the approved school site, the SCC is faced with the prospect of relocation. While relocation is disruptive and very costly to the very communities we are trying to help, it does sometimes provide families with an opportunity to own a home for the first time. In 2004, nearly 75 tenants that have been

provided relocation assistance from the SCC have used the funds to make a

In 2004, nearly 75 tenants that have been provided relocation assistance from the SCC have used the funds to make a down payment on a home.

down payment on a home.

The SCC also has a responsibility to ensure that approved school sites are suitable for a school and safe for children. All sites being considered for school projects must adhere to strict Department of Environmental Protection requirements for site remediation and they are thoroughly tested. If a site is unsafe and not suitable for a school, then the SCC does not use it.

If it is a suitable site, then the DEP requires that any school site must be cleaned with the standards for residential development in mind. This clean-up level assumes 24 houra-day occupancy, for 7 days a week, 365 days of the year – far more time than the students will be spending at the school.

SCC's Responsibility to Small Businesses SCC also has a responsibility of making sure that all New Jerseyans are partners in its progress. Students, educators, families, residents and businesses are all a part of this historic effort.

As Small Business Enterprises (SBE) are the backbone of the American economy, it is imperative that SCC provide them with the tools that will maximize opportunities to participate in our program. Throughout 2004, the SCC's Office of Diversity, Small Business, Government and Community Affairs has worked hard to ensure that small, womenand minority-owned enterprises have access to opportunities within the SCC program. Its mission of increasing accessibility to school construction contracts for these groups means working not only with other state agencies and departments, but with local officials, general contractors and project management firms. SCC is intimately involved with local outreach efforts to recruit

small, women- and minority-owned businesses to become pre-qualified and bid on SCC projects.

Under the SCC's aggressive SBE program, contracts – whether construction, design, or goods and services

- require a 25% SBE participation. The SCC is proud that it exceeded this goal in 2004. Out of the \$930 million in construction dollars awarded last year, 42 percent went to SBE's; of the \$80 million in design dollars awarded last year, nearly 59 percent went to SBE's.

> The SCC also developed an aggressive Carve-Out Program, which set aside construction and design contracts

specifically for bid by SBE's. More than 120 contracts valued at \$241 million were made available to small firms across the state in 2004.

The SCC's Surety Bond and Working Capital Assistance Program is believed to be the first of its kind implemented on a statewide basis. Designed to enhance the ability of small, women- and minority-owned firms to compete for school construction contracts, the program addresses fundamental barriers that have historically prevented small firms in accessing the bonding and lending resources needed to secure construction contracts.

By the end of 2004, approximately 133 contractors were enrolled in this unique

By the end of 2004, approximately 133 contractors were enrolled in this unique program. As a direct result of this program, confirmed bonding has gone to 29 contractors at a value of \$25.8 million.

program. As a direct result of this program, confirmed bonding has gone to 29 contractors at a value of \$25.8 million.

The SCC also continued its Minority Business Enterprise (MBE) and Women Business Enterprise (WBE) Contractor Training Programs, which train principals of MBE and WBE firms in best business management practices. This program addresses a range of issues from construction cost estimating to project scheduling, or from reading a blueprint to project labor agreements. In 2004, 257 firms registered with this program.

Also in 2004, the SCC announced its newest effort to assist SBE's – the Mentor Protégé Program, is being designed to match larger contractors with smaller firms to help them expand their business, thus creating greater opportunities for the SBE in the marketplace. The SBE will gain hands on experience, an

Out of the \$930 million in construction dollars awarded last year, 42 percent went to SBE's; of the \$80 million in design dollars awarded last year, nearly 59 percent went to SBE's. increased project rating limit, greater networking opportu-

nities, and most important, the ability to bid on larger jobs as a prime contractor.

SCC's Responsibility to the Workforce

The SCC also has a responsibility to make sure that residents in the communities where we are building schools are a part of this program. That is why the SCC has a Workforce Monitoring Program to monitor construction sites to ensure workforce affirmative action. In addition, in conjunction with the Department of Labor, the SCC established a Construction Trades Training Program (CTTP) for women and minorities. The goal of the program is to increase the math and literacy skills of participants and expose them to the diversity of the building trades to better prepare them for union apprenticeships.

This program is historic because, for the first time, it brings together the building and construction trades, state and local governments, faith-based and community-based organizations, and non-profit and private enterprises. Men and women who graduate from the CTTP, compete, and win union apprenticeships, are gaining more than just a job, they are gaining a career.

> The SCC also has a responsibility to people working on its school construction sites. In 2004, the corporation finalized the

SCC Safety Manual, which governs safety on our jobsites and implemented Site Safety Provider contracts to further ensure the safety of its construction workers, students and teachers.

Elements of the SCC Safety Manual go beyond typical OSHA requirements and thus establishes a safety benchmark in place for some of the world's largest and most respected construction firms.

Results

The SCC was formed in 2002 to streamline the building of much-needed quality schools throughout the State of New Jersey. The \$8.6 billion program is the largest public construction program ever undertaken by New Jersey-and one of the largest programs of its type in the nation. In 2004, the SCC:

- Initiated 47 design awards for 55 schools (renovation/new construction), worth approximately \$835 million.
- Awarded 101 construction contracts valued at \$930 million.
- Acquired 205 sites for 15 school projects.
- Executed more than 520 grants worth more than \$393 million for non-Abbott school projects in 180 districts for 430 facilities in 20 counties.

Milestones Throughout New Jersey

In October 2004, the SCC marked the second year anniversary of a historic effort to transform New Jersey's public schools. Thanks to the leadership, commitment, and partnership of our state and local leaders, legislators, school boards, superintendents, and many others, in just two short years we achieved significant results for our children, our communities and our future. For example:

• Some 2,724 School Projects Underway – By the close of 2004, the SCC has supported just over 2,700 school projects throughout the State of New Jersey, making a difference in more than 1,775 facilities. These projects included new additions, renovations, health and safety work, and new construction.

• Early Childhood Classrooms – Forty percent of schools designed by the SCC by the close of 2004 included early childhood space. By the close of 2004, the SCC opened a dozen new centers for early childhood education. performing fire alarm upgrades and other health and safety repairs.

• 50 New Schools and Major Addition/ Renovation Projects Completed Statewide

 Approximately 50 new schools or substantial addition and/or renovation projects opened in New Jersey by the end of 2004. Of those, 22 are located in the Abbott districts.

Milestones in Our Communities

More new, safe classrooms were ready for occupancy at the start of the 2004 school year than in any previous period of time. For the first time in a long while, students throughout the state – in all grade lev-

els - are being taught in new or upgraded

school buildings as a result of SCC's construction efforts.

Among these brand new facilities were early childhood centers in towns such as Garfield. Neptune, Gloucester City, Perth Amboy, Elizabeth and Bridgeton, which opened their doors to teach 3- and 4-year-olds. Elementary school students took their first classes in state-of-the-art facilities in Orange, Passaic, Trenton, Asbury Park, and Manchester, as did middle school students in districts like Union City and West New York. High school students in Barnegat, East Orange, Paterson, and Jersey City began their preparations for college and the workforce in facilities that incorporate community needs, the newest technologies, and enhanced educational resources. In the years ahead, there will be hundreds more



schools just like these that will help shape our children's future.

While 2004 marked a year of progress, there is much more to be done to live up to the responsibility the SCC has to the children of our State. At the SCC, we are determined not to lose sight of what matters most – giving our children the resources and the facilities they need to

learn and to prepare them for success in

life, creating those facilities in the most cost-effective, efficient manner possible. Along with our partners across the state, we know we can get the job done.

Building Today With Tomorrow in Mind

Anticipating the needs of tomorrow while solving today's problems is a critical component of the SCC's mission. Because of the vital importance of improving energy efficiency and structural sustainability when modernizing schools, a top priority of SCC has been to meet the highest possible energy and environmental design guidelines when engaged

• Over 350 Health and Safety **Projects** Completed -By the beginning of the 2003-2004 school vear. the SCC had spent \$660 million at more than 350 schools, fixing leaking roofs, replacing drafty windows, and



in schools construction. In this way, the SCC can ensure that schools built today will be vital, vibrant contributors to their surrounding communities for many years to come.

Environment Taking the "LEED" in Building for the Future The latest energy-efficient technology is being incorporated into the design and construction of new schools and school

schools are designed and constructed throughout New Jersey, by bringing best practices from around the nation to bear in New Jersey's school construction efforts.

The SCC's Design Manual was developed through a cooperative effort between the New Jersey Institute of Technology (NJIT) and the SCC. In addition to the Design Manual, the SCC and NJIT also launched a website in 2004 – **www.hpsnj.org** – which



additions in an effort to realize cost savings over the life of the facility. In doing so, New Jersey is meeting guidelines developed by the United States Green Building Council, known as Leadership in Energy and Environmental Design (LEED). The goal of the NJIT-SCC partnership is to facilitate the creation of pre-K to 12th grade schools that are healthy and productive, cost effective, sustainable, community centered, and – above all else – educationally effective. The complementary The school, when completed, will house a geothermal heating and cooling system, an outdoor habitat, four educational learning modules each housing a maximum of 300 students, solar panels to provide energy for the school, and a wealth of additional state-of-the-art features.

Both the solar and geothermal heating and cooling systems will be integrated into the school's curriculum, allowing students to observe and learn firsthand how these systems operate, and to analyze their operations. And, in addition to serving its students during the day, the High School will also provide educational and recreational facilities to the local community during nonschool hours.

The Newark Science Park High School prepares students for science and technology careers and acts as an educational bridge between Newark Public Schools and University Heights Science Park, a public/private partnership consisting of NJIT, Rutgers University, Essex County College, and the University of Medicine and Dentistry of New Jersey.

The goal of SCC is to provide safe, healthy and quality educational facilities in a costeffective manner for each and every child in the State of New Jersey. SCC is committed to building energy-efficient, environmentally sound facilities that complement the communities where they are built. For more information on these topics, visit the SCC website at **www.njscc.com**.

The SCC utilizes LEED principles, which offer healthy interior spaces, superior air quality and classroom environments designed for learning. Also, the SCC uses design and construction practices that significantly reduce or eliminate the negative impact of building on the surrounding environment. These plans conserve natural resources, decrease operating costs, and enhance comfort and health for students and educators.

LEED guidelines were established to ensure maximum energy and environmental efficiency in the design of buildings. In addition, the SCC Design Manual, which debuted in 2004, is helping set standards for the design and construction of high performance schools that will be beneficial to communities, and will prove extremely costefficient to school districts and their residents. It is anticipated that the Design Manual will be modified to provide a more standardized approach to the way in which



efforts of NJIT and SCC are considered to be a model for high performance school construction efforts across the country.

For example, ground was broken in 2004 for the City of Newark's Science Park High School, a 250,000 square foot magnet science, mathematics and technology facility. Scheduled to open in 2006, this extraordinary school will serve as a model for urban school districts in New Jersey and throughout the country.

Renewal



Renewing Communities, Renewing New Jersey

The SCC is an integral partner in the renewal of New Jersey. SCC is building schools that serve as the hub for the revitalization of the community – schools that energize students, teachers and educational resources, bolster neighborhood pride and unity, and spur economic growth.

The SCC is designing schools as community centers accessible to residents before and after school hours, on weekends and in the summer, giving residents access to health clinics, media centers, recreational areas and meeting rooms. This comprehensive approach impacts all aspects of the SCC's school design and construction process for the benefit of the local residents. Moreover, this approach goes a long way toward attracting new businesses, upgrading existing ones, and improving the overall quality of life in the neighborhood economically and socially.

The SCC provides a positive economic impact that benefits entire communities. School construction projects receive state funding that helps ease the burden local taxpayers often bear when it becomes necessary to build new schools and allows for more tax dollars to go directly to education.

Investing in the Early Years

Our children are key components to a strong future, and education is a major building block of a strong community. Studies show that children educated in high quality learning environments perform better academically than those attending older schools and/or those in need of repair, and students who are not reading at or above grade level

by the third grade have only a 9% chance of becoming fully literate. So, in addition to building K-12 facilities, it is vital to give 3- and 4-yearolds a head start on their education by providing Early Childhood Centers (ECC).

By building ECCs throughout New Jersey for tens of thousands of pre-school children, the SCC is taking necessary steps to help students attain the education they deserve. In 2004, SCC opened new ECCs in Bridgeton, Garfield, Jersey City, Neptune and Perth Amboy.

The ECC that opened in 2004 at Buckshutem Elementary School in Bridgeton is representative of the SCC's state-of-the-art pre-school facilities. The 60,250-square-foot ECC provides 24 new classrooms for up to 360 pre-Kindergarten and Kindergarten students in that Cumberland County school district. The new facility also includes a gymnasium, a cafetorium with stage, a kitchen, dents, along with improved facilities and greater academic opportunities, as new or expanded schools opened in 2004 in Asbury Park, Barnegat, Howell, Jersey City, Neptune, the City of Orange, Paterson, Union City and West New York.

In Union City, the SCC opened the new 132,000-square-foot Jose Marti Middle School that features 27 classrooms, 11 special education rooms, and six science and technology labs that are providing educational opportunities for 775 students in 6th through 8th grade. The new school has a health center, an applied technology lab and a cafetorium with a full-sized stage. It also includes a 6,200-square-foot community library, paid for by Union City, that is open to all its residents during and after school hours.

In the City of Orange, Essex County, the SCC

opened the Main Street K-8



Elementary School, one of the first new schools built and completed by SCC. The 123.768square-foot four-story facility for 600 K through 8th grade students has two high tech media centers.

Another facility that opened in

a small group instruction classroom and administrative offices.

Meanwhile in Perth Amboy, the SCC opened the new Ignacio Cruz Early Childhood Center for 550 3- and 4-year-old students in the Middlesex County community. The new 65,000-square-foot facility includes 38 prekindergarten classrooms, a speech room, a

Our children are key

components to a strong future,

and education is a major

building block of a

strong community.

health suite and a multi-purpose room.

Older Students, Community also Benefit Community-oriented features also are benefiting older stuSeptember 2004 is the new Barnegat Township High School on a 66-acre site in Ocean County. The 1,000-student facility includes 29 classrooms, six science labs, two technology labs, a cafeteria/ kitchen, a media center, guidance and administration offices, auxiliary gym, locker rooms, an auditorium, as well as art and music rooms.


Renewing New Jersey Through Schools and Community Partnerships

To ensure that schools are a key ingredient in New Jersey's renewal, the SCC made major advances in 2004 toward implementing a new school-based community initiative known as **Demonstration Projects**. Designed to bring new schools and community centers to urban redevelopment areas in Trenton, New Brunswick, Union City, East Orange, Camden and Vineland, this initiative clearly underscores New Jersey's commitment to bolster its economic, academic and social resources through a concerted investment in children, education and communities.

The Demonstration Projects, valued at \$543 million, incorporate community-oriented features such as athletic venues, childcare centers, health clinics and media centers accessible to both students and residents.

Demonstration Projects that received final approval in 2004 are:

In **Vineland**, a new pre-K through 5th grade school for 820 students will be built on 9.7 acres in the heart of the city in Cumberland



County. The project will include a myriad of community features thanks to invaluable input from concerned citizens from over 40 local community groups.

In **Trenton**, the project entails a new 1,400student vocational high school for adult stu-



dents. The project is designed to revitalize the downtown. The "Daylight/Twilight Alternative High School" will be part of an urban college-type campus with such community-based learning institutions as the Public Library, Mercer County Community College and YMCA.

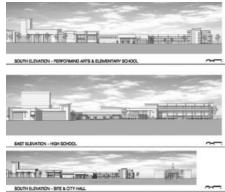
Union City's project includes a new high school for 1,500 students and a parking facility, as well as the demolition of the anti-



quated Roosevelt stadium. In addition to a gym, auditorium and cafeteria, a new stadi-

um will be built on the roof of the school facility to accommodate a regulation-size football and baseball field. The stadium offers students and the entire community a new, modern sports venue.

The project in the *East Orange* Main Street redevelopment area includes a 1,300-stu-



dent pre-K through 12th grade performing arts magnet community school, combining the acclaimed Washington Academy of Music and Cicely Tyson School of Performing and Fine Arts. Plans entail razing former East Orange High, built in 1911, to create an 11-acre campus.

The **Camden** project is for the new Octavius V. Catto Community School for 540 pre-Kindergarten through sixth grade stu-



dents. The nonprofit Camden County Boys and Girls Club will operate a new facility attached to the school that will feature a swimming pool and will provide after school tutoring, homework help, computer training, health, life and development skills in an enriching and supportive environment for the children. School common areas, such as a gym and auditorium, will be accessible to club members during non-school hours.

The project in **New Brunswick** is for a 2,400student high school in the city's planned Route 27-Jersey Avenue Redevelopment



Area. The facility is to be connected to a central core housing indoor athletic facilities, a gymnasium, an auditorium and other common and administrative spaces. It is being designed to offer a comprehensive approach to health and community service

and school-community interaction, while also serving as an anchor and support for proposed housing and commercial redevelopment activities.

> A Partnership of Renewal SCC has made tremendous strides in partnership with school districts, elected officials and communities, as well as numerous professions and trades in the construction industry, to provide safe, cost efficient and quality educational facilities for our children and future. These partnerships breathe new life into our communities – academically, economically and socially.

> SCC made significant progress in construction of schools in 2004, opening nearly 50 schools all over New Jersey. Twenty-two of these new schools are located within the Abbott districts. Since its inception in 2002, SCC has committed support to some 2,724 school construction projects at 1,775 facilities, completed \$660 million in health and safety projects at more than 350 urban schools. Looking ahead, SCC is committed more than ever to building on its successful efforts, and expects to complete 80 new schools and major addition/renovation projects in 2005. This will rapidly address overcrowding in both Abbott and non-Abbott districts.

> We at the SCC realize that there is much more work to be done and we look forward to working with all of our partners to meeting this challenge for our children, and their future.



Responsibility Building for the future...



The State Board of Public Utilities awarded the New Jersey Schools Construction Corporation a \$1.04 million grant to convert sunlight to electricity and technology to be incorporated in the science curricula at four new schools being built by the SCC in Elizabeth, Newark, Neptune and Phillipsburg. The BPU grant is from the federally funded State Energy Program. A rendering of the new Science Park High School – presently under construction in the City of Newark – is pictured above.

Results Building better communities...



An abandoned bank in Neptune was converted into a state-of-the-art high school annex. The 45,000-square-foot, four story facility underwent a \$5.5 million makeover and serves 9th grade students as swing space during the district's current \$47 million renovation and expansion of its high school. Once the high school project is complete the annex will accommodate administrative offices, a specialized high school for career academy programs, and a police sub-station in the former bank's drive-through area.

Renewal Building opportunities...



Nearly 400 participants from 212 small business enterprises attended a workshop sponsored by the SCC and Building Contractors Association of NJ to learn about work opportunities offered through SCC and the planned Mentor/Protégé Program.

SCC Hard at Work in <u>Your</u> Town

	District	Projects	Total
	Absecon City	4	\$1,508,270.00
	Atlantic City	1	\$5,482,133.00
	Atlantic City Special Service School District	1	\$9,770,400.00
	Brigantine City	1	\$178,000.00
	Buena Regional	9	\$4,823,955.92
Atlantic County	Egg Harbor Township	1	\$76,105.35
	Estell Manor City	1	\$1,091,929.00
At-A-GLANCE	Folsom	1	\$3,322,237.00
Number of Drois day 40	Galloway Township	7	\$440,556.00
Number of Projects: 49	Hamilton Township	4	\$8,580,634.60
Totaling: \$69.1 Million	Hammonton Town	2	\$12,228,897.60
	Margate City	3	\$5,507,564.00
	Mullica Township	2	\$4,717,828.00
	Pleasantville	7	\$6,827,121.56
	Somers Point	3	\$1,011,762.00
	Ventnor City	1	\$3,327,757.00
	Weymouth Township	1	\$231,962.55
	District	Projects	Total
	Allendale	2	\$2,621,899.20
	Alpine	3	\$218,988.00
	Bergen County Special Services District	3	\$2,050,101.00
	Bergen County Vocational School District	9	\$4,243,236.94
	Bergenfield	1	\$181,608.00
		0	62 (01 0(1 00

Bergen	County
A t - A -	GLANCE

Number of Projects: 281 Totaling: \$292.3 Million

District	Projects	Total
Allendale	2	\$2,621,899.20
Alpine	3	\$218,988.00
Bergen County Special Services District	3	\$2,050,101.00
Bergen County Vocational School District	9	\$4,243,236.94
Bergenfield	1	\$181,608.00
Bogota	2	\$3,621,861.00
Carlstadt	1	\$4,182,629.00
Closter	4	\$1,618,568.46
Demarest	2	\$2,035,610.00
Dumont	7	\$8,935,372.52
East Rutherford	2	\$3,333,755.60
Edgewater	1	\$2,122,395.00
Elmwood Park	4	\$12,768,613.00
Emerson	1	\$136,251.00
Englewood Cliffs	2	\$305,399.61
Fair Lawn	20	\$8,613,679.00
Fort Lee	2	\$400,904.00
Franklin Lakes	4	\$3,570,400.00
Garfield	17	\$66,000,194.07
Glen Rock	8	\$1,829,802.00
Hackensack	5	\$4,035,374.68
Harrington Park	1	\$2,346,341.92
Hasbrouck Heights	1	\$94,190.00
Haworth	1	\$490,335.00
Hillsdale	4	\$2,452,188.79
Ho-Ho-Kus	1	\$3,448,344.00
Leonia	3	\$5,199,895.00
Little Ferry	4	\$93,790.20
Lodi	12	\$1,148,257.19
Lyndhurst Township	2	\$2,706,757.00
Mahwah Township	3	\$7,759,825.00
Maywood	1	\$35,905.96
Midland Park Borough	2	\$3,399,232.00
Montvale	3	\$2,156,266.21
New Milford	3	\$3,941,170.00
North Arlington	8	\$424,643.48
Northern Highlands Regional	1	\$2,984,005.00
Northern Valley Regional	2	\$6,546,180.00
Northvale	2	\$1,717,284.00
Norwood	1	\$62,711.38
Palisades Park	3	\$1,456,316.80
Paramus	16	\$15,218,411.00
Park Ridge	4	\$1,355,844.00
Pascack Valley Regional High School District	2	\$11,543,555.00
Ramapo Indian Hills Regional High School District	6	\$16,696,709.20
Ramsey	1	\$367,522.00
Ridgefield Park	2	\$111,827.00
Ridgewood Village	16	\$2,176,872.60
River Dell Regional High School District	2	\$6,967,392.00
River Edge		\$1,411,840.00
River Vale	3	\$6,115,052.00
Rochelle Park	9	\$1,516,440.00
Rutherford	10	\$8,282,785.00
Saddle Brook Township		\$5,857,954.00
Saddle River	3	\$273,225.52 \$2,015,395.00
South Hackensack		
Teaneck	16	\$9,162,104.00
Tenafly	5	\$4,633,994.40
Waldwick		\$2,703,069.67
Wallington	1	\$52,840.00
Woodcliff Lake	3	\$3,179,240.00
Wood-Ridge	11	\$3,418,000.00
Wyckoff Township	1 11	\$7,913,630.00

Burlington County Ar-A-GLANCE Image of the second should bate method School Date (1997) 0 0 0 0 0 0 0 0 0 0 0 0 0 0 0 0 0 0 0 0 0 0 0 0 0 0 0 0 0 0 0 0 0 0 0 0 0 0 0 0 0 0 0 0 0 0 0 0 0 0 0 0 0 0 0 0 0 0 0 0 0 0 0 0 0 0 0 0 0 0 0 0 0 0 0 0 0 0 0 0 0 0 0 0 0 0 0 0 0 0 0 0 0 0 0 0 0 0 0 0 0				
Burlingtion County Ar-A-GLANCE Burlingtion County County Ar-A-GLANCE Number of Projects: 82 Totaling: \$232 Million 1000000000000000000000000000000000000		District	Projects	Total
Burlington County Ar-A-GLANCE Number of Projects: 92 Totaling: \$232 Million Burlington County Ar-A-GLANCE Number of Projects: 92 Totaling: \$232 Million Camped norming Ar-A-GLANCE Number of Projects: 92 Totaling: \$232 Million Image for the start start start start start start start start start start start start start start start start start start start start start start start start start start start start start start start start start start start start start start start start start start start start start start start start start start start start start start start start start start start start start start start start start start start start start start start start start start start start start start start start start start start start start start start start start start start start start start start start start start start start start start start start start start start start start start start start start start start start start start start start start start start start start start start start start start start start start start start start start start start start start start start start start start start start start start start start start start start start start start start start start start start start start start start start start start start start start start start start start start start start start start start start start start start start start start start start start start start start start start start start start start start start start start start start start start start start start start start start start start start start start start start start start start start start start start start start start start start start start start start start start start start start start start start start start start start start start start start start start start start start start start start start start start start start start start start start start start start start start start start start start start start start start star				., ,
Burlington County Ar-A-GLANCE Burlington County Ar-A-GLANCE Number of Projects: 82 Totaling: \$232 Million Totaling: Second Based Area S			-	
Burlington County A1-A-GLANCE 1 3 3 3 3 3 3 3 3 3 3 3 3 3 3 3 3 3 3 3 3 3 3 3 3 3 3 3 3 3 3 3 3 3 3 3 3 3 3 3 3 3 3 3 3 3 3 3 3 3 3 3 3 3 3 3 3 3 3 3 3 3 3 3 3 3 3 3 3 3 3 3 3 3 3 3 3 3 3 3 3 3 3 3 3 3 3 3 3 3 3 3 3 3 3 3 3 3 3 3 3 3 3 3				\$15,637,991.00
Burlington County At-A-GLANCE 1 10373030 (1037030) Number of Projects: 82 Totaling: \$232 Million 1 10373030 Matter Lists brough Models Orabitic 1 10373030 Models Orabitic 1 10370300 Models Orabitic 1 10370300 Models Orabitic 1 10370300 Models Orabitic 1 10370300 Preservice Noming 1 11480400 Models Orabitic 1 10370300 Preservice Noming 1 11480400 Models Orabitic 1 10370300 Preservice Noming 1 10370300 Preservice Noming 1 10370300 Preservice Noming 1 10370300 <td< td=""><td></td><td></td><td>1</td><td></td></td<>			1	
Burlington County At-A-GLANCE 1 1 1 1 1 1 1 1 1 1 1 1 1 1 1 1 1 1 1 1 1 1 1 1 1 1 1 1 1 1 1 1 1 1 1 1 1 1 1 1 1 1 1 1 1 1 1 1 1 1 1 1 1 1 1 1 1 1 1 1 1 1 1 1 1 1 1 1 1 1 1 1 1 1 1 1 1 1 1 1 1 1 1 1 1 1 1 1 1 1 1 1 1 1 1 1 1 1 1 1 1 <th1< th=""> <th1< th=""> <th1< th=""> <th1< t<="" td=""><td></td><td></td><td></td><td></td></th1<></th1<></th1<></th1<>				
Burlington County Art-A-GLANCE Burbard Desire Instruction Desire Projects: 82 Totaling: \$232 Million Before Towning Medici Desire Projects: 82 Totaling: \$210 Million Before Towning Medici Desire Projects: 82 Totaling: \$210 Million Before Towning Medici Desire Projects: 82 Totaling: \$210 Million Before Towning Medici Desire Projects: 82 Totaling: \$36.8 Million Campe May County Art-A-GLANCE Number of Projects: 20 Totaling: \$36.8 Million Estint Projects: 20 Totaling: \$36.8 Million Materia Desire Projects: 20 Totaling: \$36.8 Million Estint Projects: 20 Totaling: \$36.8 Million Estint Projects: 20 Totaling: \$36.8 Million Estint Projects: 20 Totaling: \$36.8 Million Estint Projects: 20 Totaling: \$36.8 Million Estint Projects: 20 Totaling: \$36.8 Million Materia Desire Projects: 20 Totaling: \$36.8 Million Estint Projects: 20 Totaling: \$36.8 Million Estint Projects: 20 Total				
Burnington County At-A - GLANCE Number of Projects: 82 Totaling: \$232 Million Intelection Takes for the lead of the forming model for the forming model forming model for the forming model formin				
Aft-A-GLANCE Totaling: 1 2 2 2 2 2 2 2 2 2 2 2 2 2 2 2 2 2 2 2 2 2 2 2 2 2 2 2 2 2 2 2 2 2 2 2 2 2 2 2 2 2 2 2 2 2 2 2 2 2 2 2 2 2 2 2 2 2 2 2 2 2 2 2 2 2 2 2 2 2 2 2 2 2 2 2 2 2 2 2 2 2 2 2 2 2 2 2 2 2 2 2 2 2 2 2 2 2 2 2 2 <th2< th=""> 2 2 2</th2<>	Burlington County			
Mumber of Projects: 22 Totaling: \$232 Million Medical case locusph 2 32.102220 (0.44006.35) Medical case locusph 2 1.8772.750 1.8772.750 Totaling: \$232 Million Medical case locusph 2 1.8772.750 Medical case locusph 1 1.8772.750 1.8772.757.850 Medical case locusph 1 1.8772.757.850 1.8772.757.850 Bernetical forming: 1.8772.757.850 1.8772.757.850 1.8772.757.850 Medical case locusph 1 1.8772.757.850 1.8772.757.850 1.8772.757.850 Case data case locusph locustic 1 1.8772.757.850 1.8772.757.850 1.8772.757.850 Medical case locusph locustic 1 1.8772.757.850 1.8772.777.850				
Number of Projects: 32 Totaling: \$3378,276 Totaling: \$232 Million Mooreal courts program 1 3378,276 Moreal courts Norman Buringing 6 8378,276 3378,276 Moreal courts Norman Buringing 1 818,020,000 1 319,020,000 Persende Township 1 618,000,000 1 519,000,000 1 519,000,000 1 519,000,000 1 519,000,000 1 519,000,000 1 519,000,000 1 519,000,000 1 519,000,000 1 519,000,000 1 519,000,000 1 519,000,000 1 519,000,000 1 519,000,000 1 519,000,000 1 519,000,000 1 519,000,000 1 519,000,000 1 519,000,000 1 519,000,000 1 519,000,000 1 519,000,000 1 519,000,000 1 519,000,000 1 519,000,000 1 519,000,000 1 519,000,000 1 519,000,000 1 519,000,000	At-A-GLANCE		2	
Totaling: \$232 Million Maint Later Torming Image of the strength Image of the strengt Image of the strengt <t< td=""><td>Number of Projects: 82</td><td>Medford Township</td><td>7</td><td></td></t<>	Number of Projects: 82	Medford Township	7	
Painter allergen Persone Control beginne 1 21302000 Persone Number of Projects: 201 District Towning 1 13102000 Persone Number of Projects: 21 Totaling: \$36.8 Million 1 13102000 Persone Section 1 13102000 Persone 1 13102000 1 13102000 Persone 1 13102000 1 13102000 Persone 1 13102000 1 13102000 Persone 1 11020000 1 11020000 Persone 1 11020000 1 11020000 Persone 1 110200000 1 110200000 Persone 1 110200000 110020000 110020000 <td></td> <td></td> <td></td> <td>. , ,</td>				. , ,
Painter allergen Persone Control beginne 1 21302000 Persone Number of Projects: 201 District Towning 1 13102000 Persone Number of Projects: 21 Totaling: \$36.8 Million 1 13102000 Persone Section 1 13102000 Persone 1 13102000 1 13102000 Persone 1 13102000 1 13102000 Persone 1 13102000 1 13102000 Persone 1 11020000 1 11020000 Persone 1 11020000 1 11020000 Persone 1 110200000 1 110200000 Persone 1 110200000 110020000 110020000 <td>Totaling: \$232 Million</td> <td></td> <td>-</td> <td></td>	Totaling: \$232 Million		-	
Percent Towning 14 67.966.339 Beredet Towning 1 35.11.020.00 Beredet Towning 1 35.11.020.00 Beredet Towning 1 35.11.020.00 Beredet Towning 1 35.11.020.00 Beredet Towning 1 35.13.020.00 Beredet Towning 1 35.13.020.00 Beredet Towning 1 35.13.020.00 Wittington Forming 1 35.13.020.00 Wittington Forming 1 35.13.020.00 Berngton Forming 1 35.00.00 Berngton Forming 1 35.00.00 Bock Hore File Regened 1 35.00.00.00 Compose Mark Country 2 55.00.00.00 1 Bock Hore File Regened 1 35.00.00.00.	•			
Preside bowship 1 9:11.322.0 Bernong Townhip 3 32:748433.0 Bernong Townhip 3 32:748433.0 Bernong Townhip 1 51:767.445.0 Weinington Townhip 2 52:780.0 Beilmeur Toscugh 1 51:778.00 Beilmeur Toscugh 1 51:7787.00 Consel Countyg 1 51:778.00 Charlen Countyg 1 51:778.00 Chard Countyg				
Beerins Brough 1 61:00:000 Sectoragio [southp 3 62:378:43:00:120 Sectoragio [southp 3 62:378:43:00:120 Sectoragio [southp 1 51:98:64:30:00 Willingboo [southp 1 51:98:64:30:00 Willingboo [southp 1 52:48:64:30:00 Willingboo [southp 1 52:48:64:30:00 Distict Projects 52:48:01:00 Distict Projects 52:48:01:00 Distict Projects 1 52:48:01:00 Berlin Bocough 1 52:48:01:00 10:37:79:02:50 Distict Projects 10:37:79:02:50 10:37:79:02:50 Distict Projects 10:37:79:02:50 10:37:79:70:25 Colingueod Bocough 1 13:88:01:70 10:37:79:70:25 Colongueod Bocough 1 13:80:17:00 10:37:79:70:25 Colongueod Bocough 1 13:80:17:00 10:37:79:70:25 Colongueod Bocough 1 13:80:17:00 10:37:79:70:25 Colongueod Bocough				
Southampton forwing: 3 53,370,3700 Seried Lownhip 1 51,376,564.00 Weshington Townhip 1 51,376,564.00 Wington Townhip 1 51,376,564.00 Wington Townhip 1 51,376,564.00 Wington Townhip 1 51,376,564.00 Wington Townhip 1 51,376,564.00 Belmost Bocugh 2 53,311,844.00 Belmost Bocugh 1 51,327,300,97 Belmost Bocugh 1 51,327,300,97 Belmost Bocugh 1 51,327,300,97 Belmost Bocugh 1 51,327,300,97 Compact County 1 51,327,300,97 Compact County 1 51,327,300,97 Compact County 1 51,327,300,97 Compact County 1 51,327,310,97 Compact County 1 51,327,310,97 Containg: \$210 Million Compact County 1 51,327,17 Global Decipie 2 50,393,131,41 50,303,131,41 Maddin Decintrip			1	
Spingleid Evening 1 3173915.00 Willingbor Norming 1 3173915.00 Willingbor Norming 1 31.986.430.00 Addoorn 5 7.969.0130 Bernington Norming 2 83.31.144.00 Bernington Norming 2 83.31.144.00 Bernington Norming 2 83.31.144.00 Bernington Norming 1 82.98.00 Comden Courty Vocational School Datate 1 82.98.00 Comden Courty Vocational School Datate 2 82.92.93.16.00 Generation Norming 4 84.08.00.05.20 Conden Regin 2 80.00.01.2 Beater Cancelon Courty Regional 2 80.00.01.2 Beater Cancelon Courty Regional 2 80.00.01.2 Generation Norming 4 84.08.00.05.2 Beater Cancelon Courty Region		Shamong Township	3	\$2,758,583.00
Wahington Township 1 1.1476.463.00 Wahington Township 1 51.486.430.00 Wingboot Township 5 57.469.013.00 Ardubon 5 57.469.013.00 Bellmour Borough 1 57.469.013.00 Carmeden Countyly 60.01111 1 57.69.013.00 Carmeden Countyly 60.01111 1 58.00.050.01 Carmeden Countyly 60.01111 1 58.00.00 Carmeden Countyly 60.01111 1 58.00.00 Carmeden Countyly 6 58.100.000 58.100.000 Carmeden Countyly 6 58.100.000 58.100.000 Carea Cary Morough			-	
Willingbors Township 1 \$1,986,430.00 Camden County At-A-GLANCE Number of Projects: 206 Totaling: \$210 Million District Market Nors Pile Regional Biocklawn 1 \$1,986,430.00 Camden County At-A-GLANCE Number of Projects: 206 Totaling: \$210 Million 1 \$1,224,81,500.70 Camden County At-A-GLANCE Number of Projects: 206 Totaling: \$210 Million 1 \$1,232,810,97 Concert City Concert C				
Dittici Projects Iotal Addon 8 57.649.013.00 Berngton Brough 1 2 53.311.440.00 Berngton Brough 1 31.920.720.00 2 Conder Curly Vocational School District 1 52.9738.00 2 52.9738.00 Conder Curly Vocational School District 1 53.047.00 2 52.9788.00 2 52.9738.00 Charry Hill Downship 4 54.817.070 3 52.814.170 3 52.814.170 3 52.814.170 3 52.814.170 3 52.814.170 3 52.814.170 3 52.40.270.00 3 <td></td> <td></td> <td></td> <td></td>				
Auduon 5 57.649013 Beimger Bocugh 2 53.114400 Beimger Bocugh 1 576.83.97 Beimger Bocugh 1 576.83.97 Beimger Bocugh 1 576.83.97 Beimger Bocugh 1 576.83.97 Beimger Bocugh 1 51.477.0700 Beimger Biomagn 1 51.477.0700 Comder Oby 104 597.8707.055 Comder Oby 104 597.8707.055 Comder Oby 101 556.783.44 Comder Oby 10 566.797.052.65 Conder Oby 10 566.797.052.65 Conder Oby 10 566.797.052.65 Conder Oby 10 566.797.052.65 Conder Owning 2 52.323.163.00 Begroid Bocugh 1 51.63.03 Boyole Bocugh 1 51.63.03 Boyole Bocugh 1 51.63.03 Boyole Bocugh 1 51.63.03 Boyole Bocugh 1 51.63.03 <tr< td=""><td></td><td></td><td>1</td><td>ş1,700,430.00</td></tr<>			1	ş1,700,430.00
Auduon 5 57.649013 Beimger Bocugh 2 53.114400 Beimger Bocugh 1 576.83.97 Beimger Bocugh 1 576.83.97 Beimger Bocugh 1 576.83.97 Beimger Bocugh 1 576.83.97 Beimger Bocugh 1 51.477.0700 Beimger Biomagn 1 51.477.0700 Comder Oby 104 597.8707.055 Comder Oby 104 597.8707.055 Comder Oby 101 556.783.44 Comder Oby 10 566.797.052.65 Conder Oby 10 566.797.052.65 Conder Oby 10 566.797.052.65 Conder Oby 10 566.797.052.65 Conder Owning 2 52.323.163.00 Begroid Bocugh 1 51.63.03 Boyole Bocugh 1 51.63.03 Boyole Bocugh 1 51.63.03 Boyole Bocugh 1 51.63.03 Boyole Bocugh 1 51.63.03 <tr< td=""><td></td><td>District</td><td>Projects</td><td>Total</td></tr<>		District	Projects	Total
Sellinow Bocugin 1 375.838.97 Camden County A1-A-GLANCE Number of Projects: 206 Totaling: \$210 Million 1 512.017.00 0 Comden County Vocational School Dattict 1 512.027.00 0 Comden County Vocational School Dattict 1 522.078.00 0 Comden County Vocational School Dattict Number of Projects: 206 Totaling: \$210 Million 1 51.079.072.07 0 Comden County Vocational School Dattict 2 52.278.00 0 Councester Chry 1 51.000.078.07 0 Conden County Vocational School Dattict 2 52.278.00 0 Councester Chry 2 52.278.00 0 Councester Chry 1 51.60.078.07 0 Councester Chry 1 51.60.078.07 0 Councester Chry 1 51.60.078.07 0 Councester Chry 1 51.63.078.07 0 Councester Chry 1 <td< td=""><td></td><td></td><td>-</td><td>\$7,669,013.00</td></td<>			-	\$7,669,013.00
Definition 1 52.681,050.00 Camden County At-A-GLANCE Number of Projects: 206 Totaling: \$210 Million 1 51.250,720 Sockown 1 51.250,720 Genden Cry 104 592.360,565.22 Comden Cry 104 592.360,565.22 Conden Cry 104 592.360,565.22 Conden Cry 104 592.360,565.22 Conden Cry 101 562.565.35 Conden Cry 100 560.256.51.35 Conden Cry 100 560.256.51.35 Gloucester Cry 101 560.257.51.35 Gloucester Cry 101 560.257.51.35 Gloucester Cry 101.555.255.11.00 101.555.255.11.00 Underror Horning 1 51.43.300 Gloucester Cry 1 51.43.300 Gloucester Cry 1 <td< td=""><td></td><td></td><td></td><td>\$3,311,848.00</td></td<>				\$3,311,848.00
Bitch Kroze Pike Regional 1 51,125,017.00 Bitch Kroze Pike Regional 1 45,125,017.00 Bitch Kroze Pike Regional 1 45,127.00 Camden County Vocational School District 1 35,127.07 At - A - G LANCE Signaport 1 35,127.07 Number of Projects: 206 Totaling: \$210 Million 1 35,027.07 Geuseater Township 4 45,327.07 36,027.07 Geuseater Township 6 55,255.11 36,027.07 Hoddon Height 2 56,027.07 36,027.07 Modal Rownship 6 55,255.11 35,138.13 Hoddon Height 3 52,408.27 36,057.07 Modal Rownship 5 53,147.00 3 53,058.43.55 Vechese Township 5 53,041.047.00 3 53,058.43.55 Vechese Township 5 53,041.047.00 3 53,058.43.55 Vechese Township 5 53,041.047.00 3 53,058.43.55 Vechese Township 5 53,041.047.00 </td <td></td> <td></td> <td></td> <td>1 /</td>				1 /
Broaktown 1 \$1,97,979.00 Carmade County At-A-GLANCE 104 \$99,366,952.900 Number of Projects: 206 Totaling: \$210 Million 1 \$107,972.000 Climencol Borough 2 \$12,973.600 Climencol Borough 2 \$13.841.840 Collingueode Borough 2 \$12,923.165.000 Cloucester Ciny 10 \$60.282.910 Magnicia Borough 2 \$52.851.170 Magnicia Borough 2 \$52.851.170 Magnicia Borough 3 \$53.050.070 Mognicia Borough 3 \$53.050.070 Mognicia Borough 3 \$53.050.070 Mognicia Borough 3 \$3.050.087.000 Magnicia Borough 3 \$3.050.087.000 Weadow Ciny 3				
Camden County A1-A-GLANCE Ind Second Second Description Ind Second Second Second Second Second Second Second Second Second Second Second Second Second Second Second Second Second Second Second Second Second Second Second Second Second Second Second Second Second Second Second Second Second Second Second Second Second Second Second Second Second Second Second Second Second Second Second Second Second Second Second Second Second Second Second Second Second Second Second Second Second Second Second Second Second Second Second Second Second Second Second Second Second Second Second Second Second Second Second Second Second Second Second Second Second Second Second Second Second Second Second Second Second Second Second Second Second Second Second Second Second Second Second Second Second Second Second Second Second Second Second Second Second Second Second Second Second Second Second Second Second Second Second Second Second Second Second Second Second Second Second Second Second Second Second Second Second Second Second Second Second Second Second Second Second Second Second Second Second Second Second Second Second Second Second Second Second Second Second Second Second Second Second Second Second Second Second Second Second Second Second Second Second Second Second Second Second Second Second Second Second Second Second Second Second Second Second Second Second Second Second Second Second Second Second Second Second Second Second Second Second Second Second Second Second Second Second Second Second Second Second Second Second Second Second Second Second Second Second Second Second Second Second Second Second Second Second Second Second Second Second Second Second Second Second Second Second Second Second Second Second Second Second Second Second Second Second Second Second Second Second Second Second Second Second Second Second Second Second Second Second Second Second Second Second Second Second Second Second Second Second Second Second Second Second Seco				1, ,
Camden County At-A-GLANCE Commanda Conductional School Dialitet 1 \$229,80.00 Number of Projects: 206 Totaling: \$210 Million Climeration Borough 1 \$10,777.82 \$20,80.00 Globabor Collegaeod Borough 1 \$10,777.82 \$20,80.00 \$20,80.00 Collegaeod Borough 2 \$1,30.144.00 \$20,80.00 \$20,80.00 \$20,80.00 \$20,80.00 \$20,80.00 \$20,80.00 \$20,80.00 \$20,80.00 \$20,80.00 \$20,80.00 \$20,80.00 \$20,80.00 \$20,80.00 \$20,80.00 \$20,80.00 \$20,80.00 \$20,80.00 \$20,80.00 \$20,80.00 \$20,80.00 \$20,80.00 \$20,80.00 \$20,80.00 \$20,80.00 \$20,80.00 \$20,80.00 \$20,80.00 \$20,80.00 \$20,80.00 \$20,80.00 \$20,80.00 \$20,80.00 \$20,80.00 \$20,80.00 \$20,80.00 \$20,80.00 \$20,80.00 \$20,80.00 \$20,80.00 \$20,80.00 \$20,80.00 \$20,80.00 \$20,80.00 \$20,80.00 \$20,80.00 \$20,80.00 \$20,80.00 \$20,80.00 \$20,80.00 \$20,80.00 \$20,80.00 \$20,			-	
District Projects Otol Cape May County At-A-GLANCE District 13507832 Number of Projects: 206 Totaling: \$210 Million 10 \$507834 Haddon Teghtan 2 \$2,223165,000 Haddon Teghtan 2 \$2,223165,000 Totaling: \$210 Million 4 \$4,837,095,500 Haddon Teghtan 6 \$5,130,957,000 Haddon Teghtan 6 \$5,130,957,000 Magnela Berough 1 \$60,295,851,85 Haddon Teghtan 6 \$5,150,957,000 Magnela Berough 2 \$2,60,217,000 Magnela Berough 1 \$1,6433,000 Magnela Berough 1 \$1,6433,000 Magnela Berough 1 \$1,6433,000 Weisford Terningh 1 \$1,6433,000 Weisford Terningh 3 \$3,055,843,55 Wood Serough 3 \$3,055,843,55 Wood Serough 3 \$3,055,843,55 Wood Serough 3 \$3,055,843,55 Wood Serough 3 \$3,055,843,				1 , ,
Commercial District Projects 2350,983,40 Number of Projects: 206 Totaling: \$210 Million Collegavod Brough 1 350,983,40 Gloucester Chy 0 0 \$4,837,985,561,60 \$4,837,985,561,60 Gloucester Chy 0 0 \$4,837,985,561,60 \$4,837,985,561,60 Gloucester Chy 0 0 \$50,295,811,00 \$4,60,596,11 Heights 2 \$50,207,00 \$50,207,00 \$50,205,811,00 Magnolic Borough 0 \$55,255,111,00 \$50,205,801,80 \$50,205,801,80 Magnolic Borough 1 \$56,005,901 \$20,225,214,00,20 \$50,205,801,80 Magnolic Borough 1 \$151,43,33,00 \$353,138,161 \$53,051,87,30 Magnolic Borough 5 \$353,138,161 \$50,201,900 \$53,249,580,00 \$53,249,580,00 Magnolic Borough 5 \$353,353,150 \$50,201,900 \$53,253,134,100 \$53,253,134,100 Mine Working 5 \$33,353,153,157,200 \$53,253,134,100 \$53,254,958,100 \$53,254,958,100 Mine Working </td <td></td> <td>Cherry Hill Township</td> <td>21</td> <td></td>		Cherry Hill Township	21	
At-A-GLANCE Eatern Canden County Regional 2 \$1,34,143,003 Number of Projects: 206 Totaling: \$210 Million Gloucester City 10 \$40,293,165,00 Gloucester City 10 \$40,293,165,00 Gloucester City 10 \$40,293,165,00 Gloucester City 10 \$40,293,651,00 Gloucester City 10 \$40,293,105,50 Haddon Heights 2 \$52,293,165,00 Gloucester City 50,304,61,00 \$41,514,532,005,55 Haddon Heights 2 \$52,61,201,00 6 \$\$1,331,05 \$43,331,05 Magnola Borough 1 \$1,41,333,00 \$60,00 \$1,331,15 \$1,41,333,00 Morn Ephram Borough 5 \$33,01,047,00 \$1,81,331,30 \$1,81,333,15 \$1,81,333,15 \$1,81,333,15 \$1,83,333,15 \$1,83,333,15 \$1,83,435,333,15 \$1,83,435,333,15 \$1,83,435,333,15 \$1,83,435,333,15 \$1,83,435,333,15 \$1,83,435,333,15 \$1,83,435,333,15 \$1,83,435,333,15 \$1,83,435,333,15 \$1,83,435,333,15 \$1,83,435,333,15 \$1,83,435,333,15 \$1,83,455,345,345,345,345,345,345,345,345,34	Camdon County			
Art-A-GLANCE District 2 \$2,233,16,000 Number of Projects: 206 Totaling: \$210 Million Glocaster City 10 \$60,258,51.30 Hoddon Township 4 \$4,837,055,561,30 \$60,059,012 Hoddon Township 6 \$55,551,817,00 \$60,059,012 Hoddon Township 6 \$55,553,147,00 \$60,059,012 Magnetic Borough 1 \$154,333,00 \$65,557,553,147,00 Mognetic Borough 1 \$154,333,00 \$66,058,77 Somerdole Borough 5 \$351,339,15 \$524,658,37 Worlerfor Township 3 \$524,658,37 \$524,658,37 Worlerfor Township 3 \$524,658,37 \$535,339,35 Cape May Countyy 3 \$53,058,74,333 \$53,058,74,333 Wielerfor Township 4 \$10,31,27,75,837,80 \$53,058,74,333 Wielerfor Township 4 \$10,31,27,75,837,80 \$53,058,74,333 Wielerfor Township 4 \$10,31,27,757,837,80 \$53,059,74,333,93,930 Cape May Clay 3 \$247,658,30,00 \$53,59,740,20 <td></td> <td></td> <td></td> <td></td>				
Number of Projects: 206 Totaling: \$210 Million Coucester Coursing 10 \$40,298,851,263 Hoddon Heights 2 \$40,950,12 \$40,950,12 \$40,950,12 Hoddon Township 6 \$51,598,96 \$40,950,12 \$50,959,86 Hoddon Township 6 \$51,598,76 \$55,120,700 \$50,959,86 Hoddon Township 2 \$54,032,007,00 \$56,351,307,155 \$51,351,307,155 Mogral Borough 1 \$54,035,007,00 \$56,351,337,155 \$53,051,047,00 Mogral Borough 5 \$53,153,155 \$52,052,007,00 \$55,253,139,155 Voorhees Township 5 \$53,513,397,155 \$52,052,007,00 \$52,924,958,00 Wirstow Township 3 \$524,058,307 \$52,052,007,00 \$52,924,958,00 Art-A-GLANCE Number of Projects: 27 Totaling: \$36,83 \$10,110,129,22 \$64,015,270,00 Number of Projects: 27 Totaling: \$36,83 \$10,114,4550,00 \$10,112,426,01 \$11,12,426,01 Over Cape May Cape May Regional 3 \$11,14,4550,00 \$11,14,4550,00 \$11,14,450,00	At-A-GLANCE			
Number of Projects: 200 Totaling: \$210 Million Coucester Township 4 \$437,095,50 Haddon Township 4 \$4437,095,50 \$407,000,900,90 \$407,000,900,90 Haddon Township 6 \$52,551,41,00 \$45,150,987,00 \$45,150,987,00 Haddon Township 1 \$154,133,00 \$45,133,00 \$45,133,00 Mourt Exbrain Borough 1 \$154,133,00 \$60,987,77 \$56,120,70,00 Mourt Exbrain Borough 5 \$33,01,987,00 \$60,987,77 \$56,987,77 Somedae Borough 5 \$33,01,987,00 \$60,987,77 \$56,987,77 Woodsyme Township 3 \$224,968,00 \$35,326,982,00 Wrateward Township 3 \$324,968,00 \$35,326,982,00 At - A - GLANCE Number of Projects: 27 Totaling: \$36,8 Million \$10,12,71,10 \$14,12,868,91 Dennis Township 4 \$10,310,287,52 \$10,12,71,71,08 \$10,12,71,71,08 Dennis Township 1 \$11,72,868,91 \$10,97,720,00 \$10,927,717,108,92 Cape May Regional 3 \$34,84,064,00				
Totaling: \$210 Million Haddon Heights 2 \$50:95:72 Haddon Township 6 55:105:95:76 55:785:11:10 Haddonfield Brough 2 55:12:07:00 Magnolia Barough 1 35:43:33:00 Mount Ephraim Barough 1 35:43:33:00 Mount Ephraim Barough 5 \$3:30:10 Somerdale Borough 5 \$3:30:10 Somerdale Borough 5 \$3:30:10 Workstow Forwship 3 \$2:48:0247:00 Somerdale Borough 5 \$3:30:10 Vorthere Township 5 \$3:30:10 Waterford Borough 5 \$3:30:10 Worderford Borough 5 \$3:30:10 Waterford Borough 3 \$2:48:020 Worderford Borough 3 \$2:48:020 Worderford Borough 3 \$2:40:83:30 Worderford Borough 3 \$2:40:83:30 Cape May Country 3 \$2:40:83:30 Monto Withowood City 2 \$1:12:12:01:00 Deme Boron	Number of Projects: 206			
Number of Projects: 27 Totaling: \$36.8 Million District Projects Total (1) District 2 351.30/397.30 Verter of Projects: 27 Totaling: \$196.9 Million 0 3 3 322.40/387.20 District 2 351.30/387.20 3 3 3 Verter of Dwnship 3 5 335.33/15 3 3 3 Verter of Dwnship 3 5 3 3 3 3 3 3 3 3 3 3 3 3 3 3 3 3 3 3 3 3 3 3 3 3 3 3 3 3 3 3 3 3 3 3 3 3 3 3 3 3 3 3 3 3 3 3 3 3 3 3 3 3 3 3 3 3 3 3 3 3 3 3 3	Totaling: \$210 Million		2	
Linderwold Borough 2 \$661,207.00 Megnole Borough 1 \$164,333.00 Meunt Ephraim Borough 2 \$2,480,247.00 Someradale Borough 1 \$56,085.77 Stratical Borough 3 \$321,032.16 Voorheest Convership 6 \$3,001,047.00 Wordprine Borough 3 \$224,665.00 Winslow Township 3 \$224,665.00 Winslow Township 3 \$224,665.00 Winslow Township 3 \$224,665.00 Wordprine Borough 3 \$224,665.00 Winslow Township 3 \$224,665.00 Wordprine Borough 3 \$224,065.07 Cape May Countyly 3 \$224,065.01 At - A - G LANCE North Widwood City 1 \$11,127,868.01 Number of Projects: 27 Totaling: \$36.8 Million \$11,914,475.00 \$11,914,475.00 Wer Cape May Regional 3 \$12,914,475.00 \$209,720.00 Ocean City 3 \$11,914,475.00 \$209,720.00 Widwood City		Haddon Township	6	\$6,150,959.98
Magnelic Berough 1 \$154.33.00 Mognelic Berough 2 \$22.480.247.00 Somerdole Borough 1 \$56.085.77 Striftord Borough 5 \$331.387.15 Voorhees Township 5 \$331.047.05 Winstow Township 3 \$2249.658.00 Woodlynne Borough 3 \$2249.658.00 Winstow Township 3 \$2249.658.00 Cape May County Vocational School District 1 \$1,127.086.97 Cape May County Vocational School District 1 \$1,127.086.97 Down Cape May Regional 3 \$4,200.694.74 Media Township 1 \$1,127.806.97 Lower Cape May Regional 3 \$1,127.086.97 Mide Township 1 \$1,27.017.108 Sone Hotbor 2 \$416.683.00 Uower Cape May Regional </td <td></td> <td></td> <td>-</td> <td>\$5,255,141.00</td>			-	\$5,255,141.00
Mount Ephraim Borough 2 \$2,480,247.00 Somerdale Borough 1 \$5,005.77 Stratford Borough 5 \$330,61,047.00 Waterload Evenship 5 \$30,61,047.00 Waterload Evenship 3 \$249,686.00 Winslow Evenship 3 \$249,686.00 Winslow Evenship 3 \$249,686.00 Winslow Evenship 3 \$249,686.00 Winslow Evenship 3 \$3,055,843.55 Woodlynne Borough 3 \$3,055,843.55 Winslow Evenship 3 \$2369,932.00 Cape May County Vocational School District 1 \$1,127,868.91 Demis Township 4 \$103,102.87.52 North Widel Township Lower Cape May Regional 3 \$4,206,694.44 Midel Township Lower Cape May Regional 3 \$3,112,717.08 Midel Township Stone Harbor 2 \$11,71,846.91 Midel Township Stone Harbor 2 \$11,71,846.91 Midel Township Ocean City 3 \$11,71,71.08 <t< td=""><td></td><td></td><td></td><td></td></t<>				
Someradice Borough 1 \$56,085,07 Stratidra Borough 5 \$33,011,047,00 Waterford Downship 3 \$249,088,00 Waterford Downship 3 \$249,088,00 Woodlynne Borough 3 \$242,088,37 Woodlynne Borough 3 \$240,083,07 At - A- GLANCE Pennis Township 2 \$5,619,577,000 Number of Projects: 27 Totaling: \$36,8 Million \$1,127,868,91 \$1,512,406,907,400 Number of Projects: 27 Totaling: \$36,8,8 Million \$1,914,475,000 \$1,914,475,000 State City 1 \$1,717,108 \$10,717,108 State City 1 \$2,020,720,000 \$2,582,007,720,000 Wildwood City 1 \$2,07,720,00 \$2,582,007,720,000 Wildwood City 2 \$34,07,87,99 \$2,582,007,720,000 Wil				
Stratical Borough 6 \$351,339,15 Voorhees Township 5 \$3,051,047,00 Waterford Borough 3 \$224,658,00 Winslow Township 3 \$224,658,00 Woodynne Borough 3 \$3,055,843,55 Windiwood City 1 \$1,127,868,91 Demis Township 2 \$5,619,577,00 Lower Cape May Regional 4 \$10,310,287,50,957,200 Ocean City 3 \$11,914,475,00 Sone Harbor 2 \$416,683,00 Upper Township 1 \$209,720,00 West Cape May 1 \$51,72,40 Wildwood City 2 \$340,787,99				
Vochess Township 5 \$3.081,047.00 Water/ord Township 3 \$224,658.00 Winslow Township 3 \$224,658.00 Woodlynne Borough 3 \$3.085,843.55 Woodlynne Borough 3 \$3.085,843.55 Woodlynne Borough 3 \$3.085,843.55 Cape May County At-A-GLANCE Projects Total Number of Projects: 27 Totaling: \$36.8 Million 1 \$1.127,868.91 Ocera Cape May Regional 3 \$4.206,694.14 Middle Township 2 \$5.619,677.00 Ocera Cape May Regional 3 \$4.206,694.14 Middle Township 4 \$10.310.287.55 Number of Projects: 27 Totaling: \$36.8 Million Sone Harbor 2 \$416,683.00 Upper Township 1 \$134,604.00 1 \$134,604.00 Villawood City 1 \$134,604.00 1 \$134,604.00 Ocera City 3 \$11.914,475.00 \$203,200.00 \$200.200.00 West Cape May 1 \$200.720.00 \$200.720.00 <t< td=""><td></td><td></td><td></td><td>1 /</td></t<>				1 /
Winstow Township 3 \$\$24,2058,37 Woodlynne Borough 3 \$3,055,843.55 Cape May County At-A-GLANCE District Projects Total Number of Projects: 27 Totaling: \$36.8 Million 0 1 \$1,127,868.91 Wide/occlip 3 \$230,952.00 2 \$5,619,577.00 Number of Projects: 27 Totaling: \$36.8 Million 0 0 0 2 \$5,619,577.00 Sea labe City 1 \$11,271,468.91 0 3 \$4206,694.74 Middle Township 4 \$10,310,287.55 North Wildwood City 1 \$11,271,486.91 Demis Township 4 \$10,310,287.55 North Wildwood City 1 \$127,171.08 Store Horbor 2 1 \$127,171.08 \$11,271,468.91 Wildwood City 1 \$209,720.00 West Cape May 1 \$209,720.00 West Cape May 1 \$209,720.00 West Cape May 1 \$209,720.00 Wildwood City 2 \$340,787.99 Wildwood City 2 \$340,374.20<			5	
Woodlynne Borough 3 \$3,055,843.65 Cape May County At-A-GLANCE Number of Projects: 27 Totaling: \$36.8 Million District 1 \$1,127,868.91 Dennis Tomship 4 \$10,310,287.52 \$5,619,577.00 Number of Projects: 27 Totaling: \$36.8 Million North Wildwood City 1 \$13,460,400 Ocean City 3 \$17,114,475.000 1 \$13,460,400 Ocean City 3 \$17,114,475.000 1 \$13,460,400 Ocean City 3 \$17,114,475.000 1 \$12,020,720.000 West Cape May 1 \$209,720.000 West Cape May 1 \$209,720.000 Wildwood City 2 \$340,787.99 Wildwood City 2 \$340,787.99 Wildwood City 2 \$340,787.90 1 \$209,720.00 \$209,720.00 West Cape May 1 \$209,720.00 1 \$51,72.40 Wildwood City 2 \$340,787.99 \$340,787.99 \$340,787.99 Wildwood City 2 \$340,787.90 \$30,172.40 \$30,172.40 \$30,172.40				
District Projects Total Avalon 1 \$1,161,2071,00 Cape May County At-A-GLANCE Stabs92,00 Stabs92,00 Number of Projects: 27 Totaling: \$36.8 Million District 1 \$1,127,868,092,00 Store Regenerating: \$36.8 Million Store Regeneration 3 \$23,500,072,000 University 1 \$10,310,287,32 \$10,310,287,32 North Wildwood City 1 \$11,914,475,00 Ocean City 3 \$11,914,475,00 Store Harbor 2 \$340,683,00 Upper Township 1 \$127,171,08 Store Harbor 2 \$340,787,99 Wildwood City 1 \$127,240 Wildwood City 2 \$340,787,99 Wildwood City 2 \$340,787,99 Wildwood City 1 \$2,037,200,00 West Cape May 1 \$209,720,00 West Cape May 1 \$209,720,00 West Cape May 1 \$209,720,00 West Cape May 1 \$21,72,409,40			-	
Avaion 1 \$1,612.071.00 Cape May County At-A-GLANCE 3 \$235,932.00 Number of Projects: 27 Totaling: \$36.8 Million 1 \$1,127.868.91 Number of Projects: 27 Totaling: \$36.8 Million 1 \$1,127.868.91 Store Ray County Vocational School District 1 \$1,127.868.91 Dennis Township 4 \$10,310.287.52 North Wildwood City 1 \$134.604.00 Ocean City 3 \$11,914.475.00 Sea lise City 1 \$127.171.08 Stone Harbor 2 \$416.683.00 Upper Township 1 \$209.720.00 West Cape May 1 \$51.72.40 Wildwood City 2 \$340,787.99 Wildwood City 2 \$340,787.99 Wildwood Crest 2 \$582,592.00 Cumberland County At-A-GLANCE Bridgeton 16 \$33.409.388.25 Number of Projects: 69 Totaling: \$196.9 Million 1 \$2.037.843.00 Derifield Township 1 \$2.037.843.00 Downe Township 1 \$2.203.843.00 <td></td> <td>Woodlynne Borough</td> <td>3</td> <td>\$3,055,843.55</td>		Woodlynne Borough	3	\$3,055,843.55
Avaion 1 \$1,612.071.00 Cape May County At-A-GLANCE 3 \$235,932.00 Number of Projects: 27 Totaling: \$36.8 Million 1 \$1,127.868.91 Number of Projects: 27 Totaling: \$36.8 Million 1 \$1,127.868.91 Store Ray County Vocational School District 1 \$1,127.868.91 Dennis Township 4 \$10,310.287.52 North Wildwood City 1 \$134.604.00 Ocean City 3 \$11,914.475.00 Sea lise City 1 \$127.171.08 Stone Harbor 2 \$416.683.00 Upper Township 1 \$209.720.00 West Cape May 1 \$51.72.40 Wildwood City 2 \$340,787.99 Wildwood City 2 \$340,787.99 Wildwood Crest 2 \$582,592.00 Cumberland County At-A-GLANCE Bridgeton 16 \$33.409.388.25 Number of Projects: 69 Totaling: \$196.9 Million 1 \$2.037.843.00 Derifield Township 1 \$2.037.843.00 Downe Township 1 \$2.203.843.00 <td></td> <td>District</td> <td>Projects</td> <td>Total</td>		District	Projects	Total
Cape May County At-A-GLANCE 3 \$236,932.00 Number of Projects: 27 Totaling: \$36.8 Million 1 \$1,127,868.91 Dennis Township 2 \$5,619,577.00 Lower Cape May Regional 3 \$4,206,694.74 Middle Township 4 \$10,310,287.52 Totaling: \$36.8 Million 1 \$134,604.00 Ocean City 3 \$11,914,475.00 Vest Cape May 1 \$127,171.08 Stone Harbor 2 \$546.79,720.00 Upper Township 1 \$209,720.00 West Cape May 1 \$5,172.40 Wildwood City 2 \$343,469,388.25 Cumberland County 2 \$342,787.90 Wildwood City 1 \$1,772,819.60 Wildwood Crest 2 \$582,592.00 Vest Cape May Regional District 1 \$209,347.26 Cumberland County At-A-GLANCE Bridgeton 16 \$33,469,388.25 Ower Township 1 \$1,772,819.60 Dever Township 1 \$209,347.26 Cum				\$1,612,071.00
Dennis Township 2 \$\$.619,577.00 At-A-GLANCE Number of Projects: 27 1 \$\$14,406.00 Number of Projects: 27 1 \$\$134,604.00 Ocean City 3 \$\$11,914,475.00 Sea Isle City 3 \$\$11,914,475.00 Sea Isle City 1 \$\$127,171.08 Stone Harbor 2 \$\$416,683.00 Upper Township 1 \$\$209,720.00 West Cape May 1 \$\$17,21,71.08 Wildwood City 2 \$\$440,693.00 Upper Township 1 \$\$209,720.00 Wildwood City 2 \$\$40,787.99 Wildwood City 2 \$\$40,787.99 Wildwood City 2 \$\$40,787.90 Ourmberland Countyy A + A- GLANCE Bridgeton 16 \$\$33,469,386.25 Number of Projects: 69 Commercial Township 1 \$\$1,772,819.60 Downe Township 1 \$\$1,772,819.60 Downe Township 1 \$\$203,7843.00 Downe Township 1 \$\$1,772,819.60 Downe Township		Cape May City	3	\$236,932.00
At-A-GLANCE Number of Projects: 27 Totaling: \$36.8 Million Middle Township 4 \$10,310,287.52 North Wildwood City 1 \$134,604.00 0 0 0 0 0 0 0 0 0 0 0 0 0 0 0 0 0 0 0 0 0 0 0 0 0 0 0 0 0 0 0 0 0 0 0 0 0 0 0 0 0 0 0 0 0 0 0 0 0 0 0 0 0 0 0 0 0 0 0 0 0 0 0 0 0 0 0 0 0 0 0 0 0 0 0 0 0 0 0 0 0 0 0 0 0 0 0 0 0 0 0 0 0				
At-A-GLANCE Number of Projects: 27 Totaling: \$36.8 Million Middle Township 4 \$10,310,287.52 North Wildwood City 1 \$134,604.00 0 0 0 0 0 0 0 0 0 0 0 0 0 0 0 0 0 0 0 0 0 0 0 0 0 0 0 0 0 0 0 0 0 0 0 0 0 0 0 0 0 0 0 0 0 0 0 0 0 0 0 0 0 0 0 0 0 0 0 0 0 0 0 0 0 0 0 0 0 0 0 0 0 0 0 0 0 0 0 0 0 0 0 0 0 0 0 0 0 0 0 0 0	Cape May County			
District Projects 1 \$134,044,00 Ocean City 3 \$11,191,4475.00 Sec Isle City 1 \$124,04475.00 Stone Harbor 2 \$416,683.00 Upper Township 1 \$209,720.00 West Cape May 1 \$5,172.40 Wildwood City 2 \$340,787.99 Wildwood Crest 2 \$582,592.00 District Projects District 1 Bridgeton 16 \$33,449,388.25 Commercial Township 4 \$200,347.26 Cumberland County At - A - GLANCE Deerfield Township 1 \$21,772,819.60 Number of Projects: 69 69 1 \$21,279,843.00 Deerfield Township 1 \$2,923,7843.00 Downe Township 1 \$1,722,819.60 Fairfield Township 1 \$10,212.00 Hopewell Township 1 \$10,212.00 Hopewell Township 1 \$10,212.00 Hopewell Township 1 \$10,212.00 Hopewell Townsh			-	
Number of Projects: 27 Totaling: \$36.8 Million Ocean City 3 \$11,914,475.00 Sea Isle City 1 \$127,171.08 \$36.8.00 \$1927,171.08 \$1927,171.08 \$1927,171.08 \$1927,171.08 \$1927,171.08 \$1927,171.08 \$1927,171.08 \$1927,171.08 \$1927,171.08 \$1927,171.08 \$1927,171.08 \$1927,171.08 \$1927,171.08 \$1927,171.08 \$1927,171.08 \$1927,171.08 \$1927,171.08 \$1927,171.08 \$1927,171.08 \$1927,171.08 \$1927,171.08 \$1927,171.08 \$1927,171.08 \$1927,171.08 \$1927,171.08 \$1927,171.08 \$1927,171.08 \$1927,171.08 \$1927,171.08 \$1927,171.08 \$1927,171.08 \$1927,171.08 \$1927,171.08 \$1927,171.08 \$1927,171.08 \$1927,171.08 \$1027,172.00 \$1028,172.00 \$1028,172.00 \$1028,172.00 \$1028,172.00 \$1028,172.00 \$1028,172.00 \$1028,172.00 \$1028,172.00 \$1029,120.00 \$1028,122,986.81 \$102,212.00 \$102,122.00 \$102,122.00 \$102,122.00 \$102,122.00 \$102,122.00 \$102,122.00 \$102,122.00 \$102,122.00 \$102,122.00 \$102,122.00 \$102,122.00				
Bit Sea Isle City 1 \$127,171.08 Stone Harbor 2 \$416,683.00 Upper Township 1 \$50,720.00 West Cape May 1 \$5,172.40 Wildwood City 2 \$340,787.99 Wildwood Crest 2 \$582,592.00 District Projects Total Bridgeton 16 \$33,469,388.25 Commercial Township 4 \$200,347.26 Bridgeton 16 \$33,469,388.25 Commercial Township 4 \$200,347.26 Duberland County At - A - GLANCE Bridgeton 16 \$33,469,388.25 Commercial Township 1 \$1,722,819.60 Downe Township 1 \$200,347.26 Downe Township 1 \$2,037,843.00 Downe Township 1 \$1,722,819.60 Downe Township 1 \$2,037,843.00 Stol,122,986.81 Greenwich Township 1 \$10,212.00 Hopewell Township 1 \$10,212.00 Hopewell Township 1 \$10,212.00 H		North Wildwood City		
Upper Township 1 \$209,720.00 West Cape May 1 \$5,172.40 Wildwood City 2 \$340,787.99 Wildwood City 2 \$582,592.00 District Projects District Projects District Total Bridgeton 16 \$33,469,388.25 Commercial Township 4 \$200,347.26 Cumberland County Vocational School District 1 \$229,104.18 Cumberland County Vocational School District 1 \$22,937,843.00 Dewrifield Township 1 \$9,255.00 Downe Township 1 \$10,212.00 Partfield Township 1 \$10,212.00 Hopewell Township 1 \$10,212.00 Hopewell Township 1 \$11,311,311,11,311,311,341,520.00 Miliville 15 \$61,111,341,72,819,80			3	ŞII,914,475.00
West Cape May 1 \$5,172.40 Wildwood City 2 \$340,787.99 Wildwood Crest 2 \$582,592.00 District Projects Total Bridgeton 16 \$33,469,388.25 Commercial Township 4 \$209,347.26 Cumberland County Commercial Township 1 \$229,104.18 Cumberland Regional District 1 \$21,772,819.60 Deerfield Township 1 \$2,037,843.00 Downer For Projects: 69 Fairfield Township 1 \$9,255.00 Fairfield Township 3 \$15,122,986.81 Greenwich Township 1 \$10,212.00 Hopewell Township 1 \$10,212.00 Hopewell Township 1 \$10,212.00 Hopewell Township 1 \$11,11,11,11,11,11,11,11,11,11,11,11,11,	Number of Projects: 27	Ocean City Sea Isle City	1	\$127,171.08
Wildwood City 2 \$340,787.99 Wildwood Crest 2 \$582,592.00 District Projects Total Bridgeton 16 \$33,469,388.25 Commercial Township 4 \$200,347.26 Cumberland County At - A - G LANCE Destrict 1 \$2,29,104.18 Number of Projects: 69 Totaling: \$196.9 Million 1 \$2,037,843.00 Downe Township 1 \$9,255.00 Fairfield Township 1 \$9,255.00 \$10,212.00 Fairfield Township 1 \$10,212.00 Hopewell Township 1 \$10,212.00 Hopewell Township 1 \$13,48,520.00 Milivilie 15 \$6,607,268.95 \$6,607,268.95	Number of Projects: 27	Ocean City Sea Isle City Stone Harbor	1 2	\$127,171.08 \$416,683.00
Wildwood Crest2\$582,592.00Wildwood Crest2\$582,592.00DistrictProjectsTotalBridgeton16\$33,469,388.25Commercial Township16\$33,469,388.25Commercial Township4\$200,347.26Cumberland County Vocational School District1\$229,104.18Cumberland County Vocational School District1\$2,29,104.18Cumberland County Vocational School District1\$2,037,843.00Downe Township1\$2,297,04.18Cumberland County Vocational School District1\$2,037,843.00Downe Township1\$2,203,7843.00Downe Township1\$2,203,843.00Downe Township1\$2,203,843.00Downe Township1\$10,212.00Hopewell Township1\$10,212.00Hopewell Township1\$10,212.00Hopewell Township1\$13,48,520.00Milliville15\$51,111,311.1Upper Deerfield Township1\$1,348,520.00Milliville15\$51,111,311.1Upper Deerfield Township1\$1,348,520.00Milliville15\$51,111,311.1Upper Deerfield Township1\$1,548,607,268,95	Number of Projects: 27	Ocean City Sea Isle City Stone Harbor Upper Township	1 2 1	\$127,171.08 \$416,683.00 \$209,720.00
Bridgeton16\$33,469,388.25Commercial Township4\$200,347.26Cumberland CountyCumberland County Vocational School District1\$229,104.18Cumberland Regional District1\$1,772,819.60Deerfield Township1\$9,255.00Fairfield Township3\$15,122,986.81Greenwich Township1\$10,212.00Hopewell Township1\$11,348,520.00Millivilie15\$51,11,311,11,311,17Upper Deerfield Township5\$6,607,268.95	Number of Projects: 27	Ocean City Sea Isle City Stone Harbor Upper Township West Cape May	1 2 1 1	\$127,171.08 \$416,683.00 \$209,720.00 \$5,172.40
Bridgeton16\$33,469,388.25Commercial Township4\$200,347.26Cumberland CountyCumberland County Vocational School District1\$229,104.18Cumberland Regional District1\$1,772,819.60Deerfield Township1\$9,255.00Fairfield Township3\$15,122,986.81Greenwich Township1\$10,212.00Hopewell Township1\$11,348,520.00Millivilie15\$51,11,311,11,311,17Upper Deerfield Township5\$6,607,268.95	Number of Projects: 27	Ocean City Sea Isle City Stone Harbor Upper Township West Cape May Wildwood City	1 2 1 1 2	\$127,171.08 \$416,683.00 \$209,720.00 \$5,172.40 \$340,787.99
Cumberland County At-A-GLANCECommercial Township4\$200,347.26Number of Projects: 69 Totaling: \$196.9 MillionCommercial Township1\$229,104.18Gereenvich Township1\$2,037,843.00Berefield Township1\$9,255.00Fairfield Township3\$15,122,986.81Greenvich Township1\$10,212.00Hopewell Township1\$11,348,520.00Millivilie15\$51,11,311,11,311,17Upper Deerfield Township5\$6,607,268.95	Number of Projects: 27	Ocean City Sea Isle City Stone Harbor Upper Township West Cape May Wildwood City	1 2 1 1 2	\$127,171.08 \$416,683.00 \$209,720.00 \$5,172.40 \$340,787.99
Cumberland County At-A-GLANCE Number of Projects: 69 Totaling: \$196.9 MillionCumberland County Vocational School District1\$229,104.18Cumberland Regional District1\$1,772.819.60 Deerfield Township1\$2,037.843.00 Downe TownshipTotaling: \$196.9 MillionFairfield Township3\$15,122,986.81 Greenwich TownshipMillivilie1\$1,348,520.00 MillivilieMillivilie15\$51,11,311.17 Upper Deerfield Township5	Number of Projects: 27	Ocean City Sea Isle City Stone Harbor Upper Township West Cape May Wildwood City Wildwood Crest District	1 2 1 1 2 2 2 Projects	\$127,171.08 \$416,683.00 \$209,720.00 \$5,172.40 \$340,787.99 \$582,592.00 Total
At-A-GLANCE Deerfield Township 1 \$1,723,843.00 Downe Township 1 \$2,255.00 Totaling: \$196.9 Million 5 \$10,212.00 Hopwell Township 1 \$10,212.00 Hopwell Township 1 \$11,22,986.81 Greenwich Township 1 \$10,212.00 Hopwell Township 1 \$13,43,520.00 Millivilie 15 \$11,11,311.17 Upper Deerfield Township 5 \$6,607,268.95	Number of Projects: 27	Ocean City Sea Isle City Stone Harbor Upper Township West Cape May Wildwood City Wildwood Crest	1 2 1 1 2 2 2 2 Projects 16	\$127,171.08 \$416,683.00 \$209,720.00 \$5,172.40 \$340,787.99 \$582,592.00 Total \$33,469,388.25
At-A-GLANCE Deerfield Township 1 \$2,037,843.00 Number of Projects: 69 Downe Township 1 \$9,255.00 Totaling: \$196.9 Million Greenwich Township 3 \$15,122,986.81 Greenwich Township 1 \$10,212.00 Hopeweil Township 1 \$13,48,520.00 Milliville 15 \$11,131.17 Upper Deerfield Township 5 \$6,607,268.95	Number of Projects: 27 Totaling: \$36.8 Million	Ocean City Sea Isle City Stone Harbor Upper Township West Cape May Wildwood City Wildwood Crest District Bridgeton Commercial Township	1 2 1 2 2 Projects 16 4	\$127,171.08 \$416,683.00 \$209,720.00 \$5,172.40 \$340,787.99 \$582,592.00 Total \$33,469,388.25 \$200,347.26
Number of Projects: 69 Downe Township 1 \$9,255.00 Totaling: \$196.9 Million 3 \$15,122,986.81 Greenwich Township 1 \$10,212.00 Hopewell Township 1 \$13,438,520.00 Millville 15 \$51,111,311.17 Upper Deerfield Township 5 \$6,607,268.95	Number of Projects: 27 Totaling: \$36.8 Million Cumberland County	Ocean City Sea Isle City Stone Harbor Upper Township West Cape May Wildwood City Wildwood Crest District Bridgeton Commercial Township Cumberland County Vocational School District	1 2 1 2 2 1 1 1 1 1 1 1 1 1 1 1 1 1 1 1	\$127,171.08 \$416,683.00 \$209,720.00 \$5,172.40 \$340,787.99 \$582,592.00 Total \$33,469,388.25 \$200,347.26 \$229,104.18
Totaling: \$196.9 Million Greenwich Township 1 \$10,212.00 Hopewell Township 1 \$13,48,520.00 Millivilie 15 \$\$1,11,311.17 Upper Deerfield Township 5 \$6,607,268.95	Number of Projects: 27 Totaling: \$36.8 Million Cumberland County	Ocean City Sea Isle City Stone Harbor Upper Township West Cape May Wildwood City Wildwood Crest District Bridgeton Commercial Township Cumberland County Vocational School District Cumberland Regional District	1 2 1 2 2 2 16 4 1 1	\$127,171.08 \$416,683.00 \$209,720.00 \$5,172.40 \$340,787.99 \$582,592.00 Total \$33,469,388.25 \$200,347.26 \$229,104.18
Iotaling: \$196.9 Million Hopewell Township 1 \$1,348,520.00 Millville 15 \$51,111,311.17 Upper Deerfield Township 5 \$6,607,268.95	Number of Projects: 27 Totaling: \$36.8 Million Cumberland County At-A-GLANCE	Ocean City Sea Isle City Stone Harbor Upper Township West Cape May Wildwood City Wildwood Crest District Bridgeton Commercial Township Cumberland County Vocational School District Duestrict Deerfield Township Downe Township	1 2 1 2 2 10 10 10 10 10 10 11 11 11 11 11 11 11 11	\$127,171.08 \$416,683.00 \$209,720.00 \$5,172.40 \$340,787.99 \$582,592.00 Total \$33,469,388.25 \$200,347.26 \$229,104.18 \$1,772,819.60 \$2.037,843.00 \$9,255.00
Millville 15 \$51,111,311.17 Upper Deerfield Township 5 \$6,607,268.95	Number of Projects: 27 Totaling: \$36.8 Million Cumberland County At-A-GLANCE	Ocean City Sea Isle City Stone Harbor Upper Township West Cape May Wildwood City Wildwood Crest District Bridgeton Commercial Township Cumberland County Vocational School District Cumberland Regional District Deerfield Township Fairfield Township	1 2 1 2 2 2 16 4 1 1 1 3	\$127,171.08 \$416,683.00 \$209,720.00 \$5,172.40 \$340,787.99 \$582,592.00 Total \$33,469,388.25 \$200,347.26 \$220,347.26 \$220,347.26 \$220,347.26 \$220,347.26 \$229,104.18 \$1,772,819.60 \$2,037,843.00 \$9,255.00 \$15,122,986.81
Upper Deerfield Township 5 \$6,607,268.95	Number of Projects: 27 Totaling: \$36.8 Million Cumberland County At-A-GLANCE Number of Projects: 69	Ocean City Sea Isle City Stone Harbor Upper Township West Cape May Wildwood City Wildwood Crest District District Bridgeton Commercial Township Cumberland County Vocational School District Cumberland Regional District Deerfield Township Fairfield Township Greenwich Township	1 2 1 2 2 2 16 4 1 1 1 1 1 1 1 1 1 1 1 1 1 1 1 1	\$127,171.08 \$416,683.00 \$209,720.00 \$5,172.40 \$340,787.99 \$582,592.00 Total \$33,469,388.25 \$200,347.26 \$229,104.18 \$1,772,819.60 \$2,037,843.00 \$9,255.00 \$15,122,986.81 \$10,212.00
	Number of Projects: 27 Totaling: \$36.8 Million Cumberland County At-A-GLANCE Number of Projects: 69	Ocean City Sea Isle City Stone Harbor Upper Township West Cape May Wildwood City Wildwood Crest District Bridgeton Commercial Township Cumberland County Vocational School District Cumberland Regional District Deerfield Township Fairfield Township Greenwich Township Hopewell Township	1 2 1 2 2 16 4 1 1 3 1 1	\$127,171.08 \$416,683.00 \$209,720.00 \$5,172.40 \$340,787.99 \$582,592.00 Total \$33,469,388.25 \$200,347.26 \$229,104.18 \$1,772,819.60 \$2,037,843.00 \$9,255.00 \$15,122,986.81 \$10,212.00 \$1,348,520.00
	Number of Projects: 27 Totaling: \$36.8 Million Cumberland County At-A-GLANCE Number of Projects: 69	Ocean City Sea Isle City Stone Harbor Upper Township West Cape May Wildwood City Wildwood Crest District District Bridgeton Commercial Township Cumberland County Vocational School District Duestrield Township Downe Township Fairfield Township Greenwich Township Hopewell Township Millville	1 2 1 2 2 2 16 4 1 1 1 1 1 1 1 1 1 1 1 1 1 1 1 1 1 1 1 15	\$127,171.08 \$416,683.00 \$209,720.00 \$5,172.40 \$340,787.99 \$582,592.00 Total \$33,469,388.25 \$200,347.26 \$229,104.18 \$1,772,819.60 \$2,037,843.00 \$9,255.00 \$15,122,986.81 \$10,212.00

	District	Projects	Total
		12	\$971.652.00
	Belleville Ricomfield Township	23	\$971,652.00
	Bloomfield Township Caldwell-West Caldwell	6	\$18,084,409.82
	Cedar Grove Township	5	\$4,006,360.00
	City of Orange	21	\$54,094,832.83
	East Orange	21	\$83,635,729.62
Eccay County	Essex Fells	1	\$24,280.00
Essex County	Fairfield Township	1	\$998,106.00
At-A-GLANCÉ	Glen Ridge	3	\$2,782,102.00
	Irvington Township	29	\$70,095,361.10
Number of Projects: 376	Livingston Township	6	\$5.620.069.00
	Millburn Township	12	\$8,944,371.00
Totaling: \$702.5 Million	Montclair	62	\$5,519,907.72
U .	Newark	138	\$411,090,803.17
	North Caldwell	2	\$1,316,198.00
	Nutley	3	\$10,684,430.37
	South Orange-Maplewood	14	\$3,790,279.26
	Verona	1	\$157,428.00
	West Essex Regional	2	\$8,617,459.00
	West Orange	7	\$10,900,803.00
		1	
	District	Projects	Total
	Clayton	3	\$1,890,158.60
	Clearview Regional	2	\$14,960,583.00
	Delsea Regional High School District	1	\$13,122.24
	Deptford Township	8	\$10,887,810.00
	East Greenwich Township	2	\$2,924,350.00
	Elk Township	2	\$226,531.52
	Franklin Township	2	\$193,057.00
Gloucester County	Gateway Regional	2	\$6,309,040.76
	Glassboro	8	\$9,171,656.42
	Gloucester County Special Services School District	1	\$3,250,428.00
At-A-GLANCE	Gloucester County Vocational School District	1	\$5,841,833.15
Number of Projects: 71	Harrison Township	2	\$2,621,247.00
•	Kingsway Regional High	2	\$7,903,286.00
Totaling: \$98 Million	Monroe Township	5	\$17,138,777.00
iorani.g. t/o	Newfield Borough School District	1	\$65,864.00
	Paulsboro	3	\$555,299.00
	Pitman	1	\$165,240.00
	South Harrison Township	4	\$608,732.45
	Swedesboro-Woolwich	2	\$9,528,166.00
	Washington Township	3	\$575,493.00
	Wenonah	1	\$1,162,834.00
	West Deptford Township	7	\$800,354.00
	Woodbury	8	\$1,158,813.84
	District	Projects	Total
	Bayonne	13	Total \$11,842,864.40
	Harrison	7	\$72,789,295.73
Hudson County	Hoboken	14	\$39,397,046.79
	Hudson County Vocational School District	1	\$36,356.00
At-A-GLANCE	Jersey City	82	\$263,571,137.28
	Kearny	29	\$10,268,870.98
Number of Projects: 205	North Bergen	4	\$6,851,947.80
Totaling: \$590.2 Million	Secaucus	7	\$6,570,506.80
	Union City	28	\$72,671,894.80
	Weehawken Township	3	\$3,613,312.00
			\$3,613,312.00 \$102,636,104.27
	Weehawken Township West New York	3 17	
	Weehawken Township West New York District	3 17 Projects	\$102,636,104.27 Total
	Weehawken Township West New York District Alexandria Township	3 17 Projects 3	\$102,636,104.27 Total \$1,648,024.39
	Weehawken Township West New York District Alexandria Township Bethlehem Township	3 17 Projects 3 2	\$102,636,104.27 Total \$1,648,024.39 \$2,642,589.60
	Weehawken Township West New York District Alexandria Township Bethlehem Township Clinton Town	3 17 Projects 3 2 1	\$102,636,104.27 Total \$1,648,024.39 \$2,642,589.60 \$1,579,405.42
	Weehawken Township West New York District Alexandria Township Bethlehem Township Clinton Town Clinton Township	3 17 Projects 3 2 1 5	\$102,636,104.27 Total \$1,648,024.39 \$2,642,589.60 \$1,579,405.42 \$6,750,441.50
	Weehawken Township West New York District Alexandria Township Bethlehem Township Clinton Town Clinton Township Delaware Township	3 17 Projects 3 2 1 5 4	\$102,636,104.27 Total \$1,648,024.39 \$2,642,589,60 \$1,579,405.42 \$6,750,441.50 \$2,019,793.18
Hunterdon County	Weehawken Township West New York District Alexandria Township Bethlehem Township Clinton Town Clinton Township Delaware Township Delaware Valley Regional High	3 17 Projects 3 2 1 5 4 2	\$102,636,104.27 Total \$1,648,024.39 \$2,642,589.60 \$1,579,405.42 \$6,750,441.50 \$2,019,793.18 \$3,118,193.00
Hunterdon County	Weehawken Township West New York District Alexandria Township Bethlehem Township Clinton Town Clinton Township Delaware Township Delaware Valley Regional High Flemington-Raritan Regional	3 17 Projects 3 2 1 5 4 2 7	\$102,636,104.27 Total \$1,648,024.39 \$2,642,589.60 \$1,579,405.42 \$6,750,441.50 \$2,019,793.18 \$3,118,193.00 \$6,159,452.00
	Weehawken Township West New York District Alexandria Township Bethlehem Township Clinton Town Clinton Township Delaware Township Delaware Township Delaware Valley Regional High Flemington-Raritan Regional Frenchtown Borough	3 17 Projects 3 2 1 5 4 2 7 7 1	\$102,636,104.27 Total \$1,648,024.39 \$2,642,589.60 \$1,579,405.42 \$6,750,441.50 \$2,019,793.18 \$3,118,193.00 \$6,159,452.00 \$959,980.00
Hunterdon County At-A-GLANCE	Weehawken Township West New York District Alexandria Township Bethlehem Township Clinton Town Clinton Township Delaware Township Delaware Township Delaware Township Flemington-Raritan Regional High Flemington-Raritan Regional Frenchtown Borough High Bridge Borough	3 17 Projects 3 2 1 5 4 2 7 1 2	\$102,636,104.27 Total \$1,648,024.39 \$2,642,589.60 \$1,579,405.42 \$6,750,441.50 \$2,019,793.18 \$3,118,193.00 \$6,159,452.00 \$959,980.00 \$222,048.00
Hunterdon County At-A-GLANCE Number of Projects: 59	Weehawken Township West New York District Alexandria Township Bethlehem Township Clinton Town Clinton Township Delaware Township Delaware Township Delaware Valley Regional High Flemington-Raritan Regional Frenchtown Borough High Bridge Borough Holland Township	3 17 Projects 3 2 1 5 4 2 7 7 1 2 2 2	\$102,636,104.27 Total \$1,648,024.39 \$2,642,589,60 \$1,579,405.42 \$6,750,441.50 \$2,019,793.18 \$3,118,193.00 \$6,159,452.00 \$959,980.00 \$222,048.00 \$1,751,881.00
Hunterdon County At-A-GLANCE Number of Projects: 59	Weehawken Township West New York District Alexandria Township Bethlehem Township Clinton Town Clinton Township Delaware Township Delaware Township Delaware Valley Regional High Flemington-Raritan Regional Frenchtown Borough High Bridge Borough Holland Township Hunterdon Central Regional	3 17 Projects 3 2 1 5 4 2 7 7 1 2 2 2 10	\$102,636,104.27 Total \$1,648,024.39 \$2,642,589.60 \$1,579,405.42 \$6,750,441.50 \$2,019,793.18 \$3,118,193.00 \$6,159,452.00 \$959,980.00 \$222,048.00 \$1,751,881.00 \$10,074,470.60
Hunterdon County	Weehawken Township West New York District Alexandria Township Bethlehem Township Clinton Town Clinton Township Delaware Township Delaware Township Delaware Valley Regional High Flemington-Raritan Regional Frenchtown Borough Holland Township Hunterdon Central Regional Kingwood Township	3 17 Projects 3 2 1 5 4 2 7 1 2 2 10 1 1	\$102,636,104.27 Total \$1,648,024.39 \$2,642,589.60 \$1,579,405.42 \$6,750,441.50 \$2,019,793.18 \$3,118,193.00 \$6,159,452.00 \$959,980.00 \$222,048.00 \$1,751,881.00 \$10,074,470.60 \$1,175,720.00
Hunterdon County At-A-GLANCE Number of Projects: 59	Weehawken Township West New York District Alexandria Township Bethlehem Township Clinton Town Clinton Township Delaware Township Delaware Township Delaware Valley Regional High Fiemington-Raritan Regional Frenchtown Borough Holland Township Hunterdon Central Regional Kingwood Township Lebanon Township	3 17 Projects 3 2 1 5 4 2 7 1 2 2 10 1 3	\$102,636,104.27 Total \$1,648,024.39 \$2,642,589,60 \$1,579,405.42 \$6,750,441.50 \$2,019,793.18 \$3,118,193.00 \$6,159,452.00 \$222,048.00 \$1,751,881.00 \$10,074,470.60 \$1,175,720.00 \$69,949.24
Hunterdon County At-A-GLANCE Number of Projects: 59	Weehawken Township West New York District Alexandria Township Bethlehem Township Clinton Town Clinton Township Delaware Township Delaware Township Delaware Valley Regional High Flemington-Raritan Regional Frenchtown Borough High Bridge Borough Holland Township Lebanon Township Lebanon Township North Hunterdon/Voorhees Regional High	3 17 Projects 3 2 1 5 4 2 7 1 2 2 10 1 3 4 4	\$102,636,104.27 Total \$1,648,024.39 \$2,642,589.60 \$1,579,405.42 \$6,750,441.50 \$2,019,793.18 \$3,118,193.00 \$6,159,452.00 \$959,980.00 \$222,048.00 \$1,751,881.00 \$10,074,470.60 \$1,175,720.00 \$69,949.24 \$4,076,063.00
Hunterdon County At-A-GLANCE Number of Projects: 59	Weehawken Township West New York District Alexandria Township Bethlehem Township Clinton Town Clinton Township Delaware Township Delaware Township Delaware Valley Regional High Flemington-Raritan Regional Frenchtown Borough Holland Township Holland Township Lebanon Township Lebanon Township North Hunterdon/Voorhees Regional High Readington Township	3 17 Projects 3 2 1 5 4 2 7 1 2 7 1 2 2 10 1 3 4 7	\$102,636,104.27 Total \$1,648,024.39 \$2,642,589,60 \$1,579,405.42 \$6,750,441.50 \$2,019,793.18 \$3,118,193.00 \$6,159,452.00 \$959,980.00 \$222,048.00 \$1,751,881.00 \$1,751,881.00 \$1,757,20.00 \$69,949.24 \$4,076,063.00 \$7,900,621.20
Hunterdon County At-A-GLANCE Number of Projects: 59	Weehawken Township West New York District Alexandria Township Bethlehem Township Clinton Town Clinton Township Delaware Township Delaware Township Delaware Valley Regional High Flemington-Raritan Regional Frenchtown Borough High Bridge Borough Holland Township Lebanon Township Lebanon Township North Hunterdon/Voorhees Regional High	3 17 Projects 3 2 1 5 4 2 7 1 2 2 10 1 3 4 4	\$102,636,104.27 Total \$1,648,024.39 \$2,642,589.60 \$1,579,405.42 \$6,750,441.50 \$2,019,793.18 \$3,118,193.00 \$6,159,452.00 \$959,980.00 \$222,048.00 \$1,751,881.00 \$10,074,470.60 \$1,175,720.00 \$69,949.24 \$4,076,063.00

	District	Projects	Total
Maraar Caushy	East Windsor Regional	11	\$20,899,325.88
Mercer County	Hamilton Township	20	\$9,360,270.50
	Hopewell Valley Regional	3	\$8,924,311.20
At-A-GLANCE	Lawrence Township	14	\$10,100,012.00
Number of Projects: 99	Mercer County Special Services School District	3	\$9,690,108.00
	Princeton Regional	6	\$24,879,609.20
Totaling: \$248.3 Million	Trenton	33	\$154,239,118.66
	Washington Township	3	\$8,915,650.24
	West Windsor-Plainsboro Regional	6	\$1,280,436.00

Middlesex County	
At-A-GLANCE	
Number of Projects: 208	

Totaling: \$273 Million

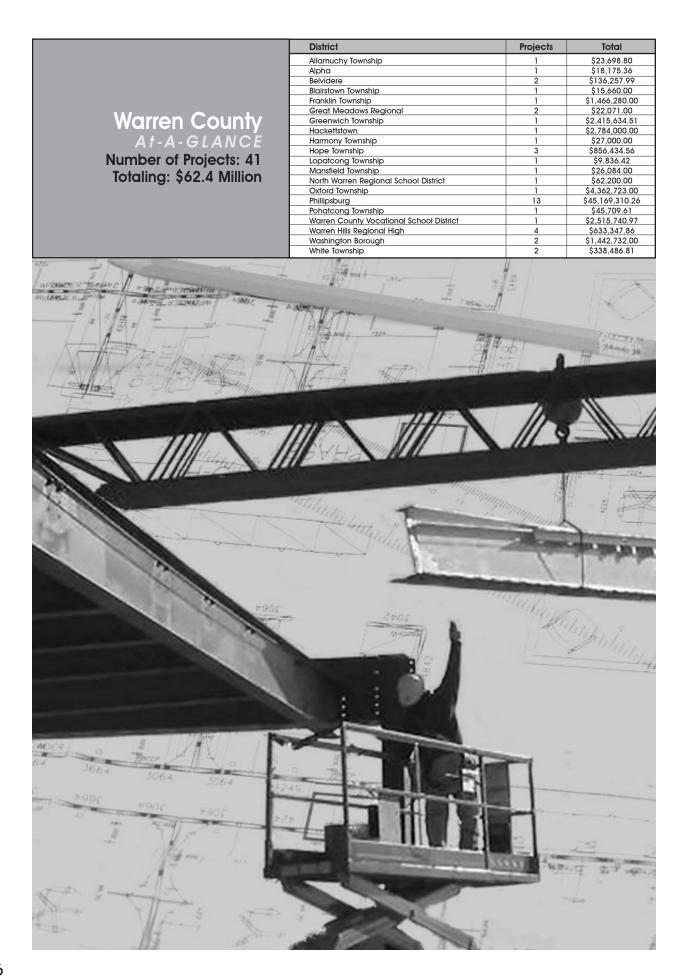
District	Projects	Total
Cranbury Township	3	\$1,429,962.59
Dunellen	5	\$4,617,149.00
East Brunswick Township	13	\$36,370,657.06
Edison Township	64	\$8,896,319.08
Highland Park	1	\$63,400.00
Middlesex Borough	2	\$158,932.87
Middlesex County Vocational School District	2	\$13,710,597.60
Monroe Township	1	\$15,244,658.00
New Brunswick	25	\$42,179,144.63
North Brunswick Township	1	\$7,840,534.00
Old Bridge Township	15	\$17,988,084.00
Perth Amboy	22	\$70,156,601.79
Piscataway Township	12	\$17,660,040.00
Sayreville	6	\$7,720,213.20
South Amboy	1	\$92,179.00
South Brunswick Township	17	\$13,717,376.65
South Plainfield	9	\$6,293,751.82
South River	1	\$3,220,920.00
Spotswood	4	\$5,445,310.00
Woodbridge Township	4	\$205,947.69

	District	Projects	Total
	Asbury Park	11	\$28.861.844.90
	Atlantic Highlands	1	\$2,083,130.00
	Avon Borough	1	\$6.255.00
	Belmar	2	\$2,246,790.00
	Bradley Beach	2	\$1,792,065.39
	Brielle Borough	1	\$3,484,292.00
	Colts Neck Township	2	\$4,647,856.00
	Deal Borough	1	\$11,134.00
	Fair Haven Borough	3	\$230,562.00
	Farmingdale Borough	1	\$34,000.00
	Freehold Borough	2	\$1,651,309.84
	Freehold Regional High School District	8	\$730,545.00
	Freehold Township	8	\$12,787,296.00
	Henry Hudson Regional School	1	\$4,259,291.00
	Highlands Borough	2	\$102,548.00
	Holmdel Township	4	\$8,134,278.00
	Howell Township	25	\$15,872,598.58
	Keansburg Borough	13	\$13,106,758.14
Monmouth County	Little Silver Borough	2	\$3,561,271.00
	Long Branch	18	\$174,026,012.06
At-A-GLANCE	Manalapan-Englishtown Regional	6	\$14,326,316.00
	Manasquan	2	\$3,132,965.00
Number of Projects: 227	Matawan-Aberdeen Regional	13	\$12,131,927.00
	Middletown Township	9	\$2,838,754.80
Totaling: \$574.1 Million	Millstone Township	4	\$6,627,769.00
	Monmouth Beach	3	\$1,338,663.00
	Monmouth County Vocational School District	14	\$9,368,246.00
	Neptune Township	22	\$194,043,995.15
	Ocean Township	6	\$6,608,757.00
	Oceanport Borough	3	\$92,203.58
	Red Bank	1	\$4,238,142.33
	Red Bank Regional High School Dist.	1	\$6,036,724.00
	Roosevelt Borough	2	\$20,918.00
	Rumson Borough	2	\$2,403,415.00
	Rumson-Fair Haven Regional High School Dist.	6	\$6,189,397.75
	Sea Girt Borough	2	\$918,976.00
	Shore Regional High School District	1	\$154,116.00
	Shrewsbury Borough	1	\$1,784,772.00
	Spring Lake Heights Borough	1	\$3,206,726.00
	Tinton Falls	2	\$1,733,673.00
	Union Beach Borough	6	\$3,738,709.85
	Upper Freehold Regional	6	\$12,206,945.40
	Wall Township	5	\$1,172,789.34
	West Long Branch	1	\$2,145,877.00

	District	Projects	Total
	Boonton Town	3	\$244,711.88
	Boonton Township	1	\$37,000.00
	Butler	10	\$3,421,833.12
	School District of the Chathams	8	\$6,441,996.00
	Chester Township	3	\$184,038.47
	Denville Township	2	\$333,320.00
	Dover Town	2	\$5,962,367.00
	East Hanover Township	3	\$4,748,042.00
	Florham Park	3	\$2,913,301.00
	Hanover Park Regional High School District	3	\$152,151.00
	Hanover Township	11	\$2,371,483.99
	Harding Township	2	\$431,549.00
	Jefferson Township	3	\$10,928,110.00
	Kinnelon Borough	3	\$6,381,199.68
Morris County	Lincoln Park Borough	4	\$407,835.96
	Long Hill Township	3	\$3,834,719.00
At-A-GLANCE	Madison Mandham Parauch	3	\$352,979.00
	Mendham Borough	-	\$3,876,700.00
Number of Projects: 171	Mendham Township Mine Hill Township	6	\$7,132,336.79 \$1,366,155.60
	Montville Township	4	\$4,386,796.20
Totaling: \$127.9 Million	Morris County Vocational School District	7	\$6,607,673.00
	Morris Plains	2	\$4,222,188.00
	Morris School District	11	\$1,523,875.00
	Mount Olive Township	3	\$14.750.662.00
	Mountain Lakes	9	\$5,048,895.89
	Netcong	6	\$534,675.34
	Parsippany-Troy Hills Township	9	\$1,589,475.40
	Pequannock Township	5	\$387,640.00
	Randolph Township	4	\$422,880.20
	Riverdale	1	\$1,863,568.00
	Rockaway Borough	2	\$260.808.00
	Rockaway Township	1	\$211.440.00
	Roxbury Township	8	\$6,548,683.38
	Washington Township	9	\$7,284,721.00
	West Morris Regional High School District	12	\$10,517,063.90
	Wharton Borough	1	\$194,727.30
	District	Projects	Total
	Barnegat Township	27	\$38,567,246.63
	Bay Head	1	\$90,495.00
	Beach Haven Borough	2	\$5,664.00
	Berkeley Township	4	\$9,510,900.00
	Brick Township	10	\$8,011,524.70
	Central Regional	2	\$7,548,500.00
	Island Heights	1	\$306,493.00
Ocean County	Jackson Township	10	\$34,334,112.67
	Lacey Township	5	\$12,074,464.00
At-A-GLANCE	Lakehurst	2	\$864,508.96
	Lakewood Township	1	\$67,950.00
Number of Projects: 115	Long Beach Island Manchester Township	8	\$497,336.57
Totaling: \$189 Million	Ocean County Vocational School District	9	\$28,124,832.25
	Ocean County Vocational School District		\$5,082,332.00
	Pinelands Regional	1 4	\$89,754.00
	Plumsted Township	6	\$514,659.00
	Point Pleasant Beach	2	\$8,091,867.55
	Point Pleasant Borough	6	\$3,512,653.20
	Stafford Township	3	\$4,906,582.20
	Toms River Regional	7	\$4,376,121.00 \$20,864,350.40
	Tuckerton Borough	1	\$1,588,863.00
	Revenue Bolough		ş1,000,003.UU
	District	Projects	Total

	District	Projects	Total
	Bloomingdale	2	\$146,416.72
	Clifton	5	\$5,761,459.67
	Haledon	1	\$235,014.00
	Lakeland Regional	2	\$3,013,104.00
Passaic County	Little Falls Township	6	\$1,963,087.80
	Passaic City	29	\$144,535,866.38
At-A-GLANCE	Passaic County Manchester Regional	2	\$209,228.54
	Passaic County Vocational School District	1	\$7,505,998.00
Number of Projects: 154	Passaic Valley Regional High School District #1	1	\$787,777.00
	Paterson	66	\$246,200,462.35
Totaling: \$440 Million	Pompton Lakes	1	\$33,383.00
-	Prospect Park	1	\$5,610,217.85
	Totowa	3	\$3,382,346.00
	Wayne Township	15	\$17,693,503.92
	West Milford Township	17	\$1,895,856.95
	West Paterson	2	\$1,058,139.20

	District	Dreisete	Total
	District Lower Alloways Creek Township	Projects	<u>Total</u> \$94,281.60
Salem County	Penns Grove-Carneys Point Regional	4	\$189.796.25
	Pennsville Township	3	\$133,000.04
At-A-GLANCE	Pittsgrove Township	9	\$2,452,333.16
Number of Projects: 30	Quinton Township	1	\$61,853.00
•	Salem City	6	\$165,869.90
Totaling: \$3.5 Million	Salem County Special Services School District	1 2	\$15,090.00 \$107,211.00
•	Salem County Vocational School District Woodstown-Pilesgrove Regional	3	\$295,568.00
		ÿ	\$275,500.00
	District	Projects	Total
	Bernards Township	4	\$894,808.18
	Bound Brook Borough	1	\$24,350.00
	Branchburg Township	9	\$4,950,266.80
	Bridgewater-Raritan Regional	16	\$16,362,025.00
Compared County	Franklin Township	15	\$20,036,319.40
Somerset County	Green Brook Township	2	\$6,552,798.00
At-A-GLANCE	Hillsborough Township	3	\$8,010,719.52
	Manville Borough	4	\$867,282.60
Number of Projects: 100	Montgomery Township	1	\$15,630,815.60 \$13,011,630.08
•	North Plainfield Borough Somerset County Vocational School District	14	\$1,882,000.00
Totaling: \$119.4 Million	Somerset Hills Regional	4	\$10,435,832.00
	Somerville Borough	3	\$93,664.00
	South Bound Brook Borough	2	\$3,265,176.42
	Warren Township	11	\$2,186,665.40
	Watchung Borough	6	\$5,337,484.74
	Watchung Hills Regional	4	\$9,904,737.00
	District	Projects	Total
	Byram Township Frankford Township	1	\$4,609,200.00
	Franklin Borough	3	\$18,710.00 \$205,701.00
	Fredon Township	1	\$105,268.00
	Green Township	1	\$2,331,613.00
	Hamburg Borough	1	\$1,701,373.63
Sussex County	Hardyston Township	2	\$4,547,520.00
	Kittatinny Regional	2	\$3,541,173.66
At-A-GLANCE	Lafayette Township Lenape Valley Regional High School District	1	\$1,422,101.60
	Montague	2	\$259,759.20 \$69.378.00
Number of Projects: 43	Newton	3	\$4,503,335.00
Totaling: \$30.7 Million	Ogdensburg Borough	4	\$311.997.15
	Sandyston-Walpack Township	2	\$195,102.00
	Sparta Township	3	\$702,548.00
	Stanhope Borough	3	\$2,578,076.00
	Stillwater Township Sussex County Vocational School District	4	\$90,611.09
	Sussex County Vocational School District	1	\$335,638.00
	Vernon Township	5	\$41,859.00 \$264,518.00
	Wallkill Valley Regional	1	\$2,896,596.81
	District	Projects	Total
	Berkeley Heights	7	\$3,097,385.34
	Clark Township Cranford Township	5	\$4,540,030.00 \$2,099,527.00
	Elizabeth	56	\$265,308,188.61
	Elizadella		
	Garwood	2	\$3,424,610.92
Union County		2 8	\$3,424,610.92 \$2,584,376.00
Union County	Garwood		
	Garwood Hillside Township Linden Mountainside	8 12 2	\$2,584,376.00 \$2,513,057.12 \$1,898,676.80
At-A-GLANCE	Garwood Hillside Township Linden Mountainside Plainfield	8 12 2 18	\$2,584,376.00 \$2,513,057.12 \$1,898,676.80 \$58,449,407.91
	Garwood Hillside Township Linden Mountainside Plainfield Rahway	8 12 2 18 5	\$2,584,376.00 \$2,513,057.12 \$1,898,676.80 \$58,449,407.91 \$352,662.00
At-A-GLANCE Number of Projects: 174	Garwood Hillside Township Linden Mountainside Plainfield Rahway Roselle Borough	8 12 2 18 5 2	\$2,584,376.00 \$2,513,057.12 \$1,898,676.80 \$58,449,407.91 \$352,662.00 \$1,786,338.00
At-A-GLANCE	Garwood Hillside Township Linden Mountainside Plainfield Rahway Roselle Borough Roselle Park	8 12 2 18 5 2 5 5	\$2,584,376.00 \$2,513,057.12 \$1,898,676.80 \$58,449,407.91 \$352,662.00 \$1,786,338.00 \$4,043,339.00
At-A-GLANCE Number of Projects: 174	Garwood Hillside Township Linden Mountainside Plainfield Rahway Roselle Borough Roselle Park Scotch Plains-Fanwood	8 12 2 18 5 2 5 9	\$2,584,376.00 \$2,513,057.12 \$1,898,676.80 \$58,449,407.91 \$352,662.00 \$1,786,338.00 \$4,043,339.00 \$11,643,133.60
At-A-GLANCE Number of Projects: 174	Garwood Hillside Township Linden Mountainside Plainfield Rahway Roselle Borough Roselle Park	8 12 2 18 5 2 5 5	\$2,584,376.00 \$2,513,057.12 \$1,898,676.80 \$58,449,407.91 \$352,662.00 \$1,786,338.00 \$4,043,339.00 \$11,643,133.60 \$4,047,755.08
At-A-GLANCE Number of Projects: 174	Garwood Hillside Township Linden Mountainside Plainfield Rahway Roselle Borough Roselle Borough Roselle Park Scotch Plains-Fanwood Springfield Township	8 12 2 18 5 2 5 9 6	\$2,584,376.00 \$2,513,057.12 \$1,898,676.80 \$58,449,407.91 \$352,662.00 \$1,786,338.00 \$4,043,339.00 \$11,643,133.60
At-A-GLANCE Number of Projects: 174	Garwood Hillside Township Linden Mountainside Plainfield Rahway Roselle Borough Roselle Borough Roselle Borough Scotch Plains-Fanwood Springfield Township Summit City	8 12 2 18 5 2 2 5 9 6 5	\$2,584,376.00 \$2,513,057.12 \$1,898,676.80 \$58,449,407.91 \$352,662.00 \$1,786,338.00 \$4,043,339.00 \$11,643,133.60 \$4,047,755.08 \$790,117.00



New Jersey Schools Construction Corporation Management Team

Executive Staff:

John F. Spencer Chief Executive Officer

Gerald T. Murphy Chief Operating Officer

Peter E. Maricondo Chief Financial Officer

Senior Staff:

Donald E. Moore Managing Director Design & Construction

Andrew Yosha Managing Director Contract Administration & Procurement

John Rivera Managing Director Project Services, Information Technology & Human Resources

Kellie Drakeford Managing Director Diversity, Small Business, Governmental & Community Affairs



NJ Schools Construction Corporation Building 21st Century Schools For 21st Century Leaders

Mailing Address: Post Office Box 991 Trenton, NJ 08625-0991

Delivery Address: 1 West State Street Trenton, NJ 08625

E-Mail Address: schools@njscc.com

Telephone: 609.943.5955 Website: www.njscc.com

REGIONAL OFFICES

Hudson Regional Office 333 Washington Street, 1st Floor Jersey City, NJ 07302 Phone 201.915.3477, Fax 201.915.3566

Newark Regional Office 375 McCarter Highway Newark, NJ 07114 Phone 973.648.8335, Fax 973.824.7801

Northern Regional Office 1 Garret Mountain Plaza West Paterson, NJ 07424 Phone 973.247.3255, Fax 973.247.8177

Southern Regional Office 1 West State Street Wachovia Bank Building, 6th Floor Trenton, NJ 08625 Phone 609.943.5955, Fax 609.292.3230

