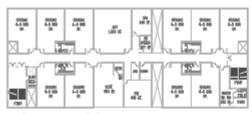
SDA Model Schools: Kit of Parts Development

- Introduction
- Model Programs
- Model Ed Specs
- Component Elements
- Application
- Next Steps

Instructional Components



TYPICAL 3RD FLOOR CLASSROOM WING



TYPICAL 2ND FLOOR CLASSROOM WING

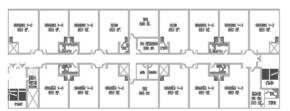


TYPICAL 1ST FLOOR CLASSROOM WING

Small K-5 628 Students



TYPICAL 3RD FLOOR CLASSROOM WING



TYPICAL 2ND FLOOR CLASSROOM WING




TYPICAL 1ST FLOOR CLASSROOM WING

Large K-5 756 Students

SDA Model Schools: Kit of Parts Development

- Introduction
- Model Programs
- Model Ed Specs
- Component Elements
- Application
- Next Steps

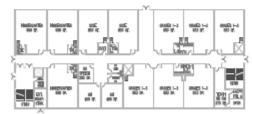
Instructional Components



TYPICAL 3RD FLOOR CLASSROOM WING



TYPICAL 2ND FLOOR CLASSROOM WING



TYPICAL 1ST FLOOR CLASSROOM WING

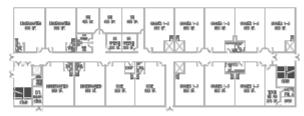
Small K-8 581 Students



TYPICAL 3RD FLOOR CLASSROOM WING



TYPICAL 2ND FLOOR CLASSROOM WING



TYPICAL 1ST FLOOR CLASSROOM WING

Large K-8 770 Students